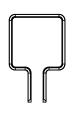


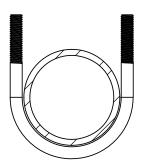
U-BOLT SINGLE CHAINLINK CANTILEVER

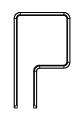
DOUBLE TRACK LWR INT GUIDE W/ 4" ROUND POST

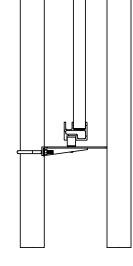
Installation Kit - Instructions 4"

SKU	COLOR
380	COLOR
61123530	BEIGE
61123531	BLACK
61123532	FLORIDA BRONZE
61123533	GREEN
61123534	GRAY
61123535	LIGHT BRONZE
61119081	MATTE BLACK
61123264	MILL
61119082	MATTE BRONZE
61123536	WHITE











ITEM#	PART#				DESCRIPTION	QTY
1	34110611				U-BOLT SNG CHAINLINK CANTILEVER DBL TRACK LOWER INTERIOR GUIDE WITH ROUND POST -INSTR	1
2	61123551				HARDWARE KIT - CHLINK RD POST GUIDE BRKT	2
3		6112	23135		HARDWARE KIT CANTILEVER GATE STOP	1
4		3411	10214		TROLLEY BRACKET ROUND POST	4
5		3411	10629		CHLINK RD POST GUIDE BRACKET W/O ROLLERS	2
6		7302	22674		8 WHEEL TROLLEY	4
7	34110162				CHAINLINK RECEIVER ROUND POST	1
	61123151	BG	61123156	LB		
	61123152	BK	61119113	МВ		1
8	61123153	BZ	61123157	MF	CHAINLINK COVER - DOUBLE TRACK	
	61123154	GR	61119051	MZ		
	61123155	GY	61123158	WH		
	61123159	BG	61123164	LB		
	61123160	BK	61119052	МВ	CHAINLINK COVER - BTM GUIDE FRAME	
9	61123161	BZ	61123165	MF		1
1	61123162	GR	61119053	MZ		
8	61123163	GY	61123166	WH		
	73022816	BG	73026018	GY		10
40	73022817	BK	73022820	LB	SCREW #14X1-1/2 HX HD SDS 410 SS	
10	73022818	BZ	73022415	MF		
	73022819	GR	73022821	WH		
11	34110341			GREASE 3 OZ.	1	
12	61124153	BK	73022455	MF	CHAIN LINK TENSION BAND	TBD*
13	61124154	BK	73022456	MF	BARBED WIRE BRACE BAND	6**
14	34110107				3/8"-16 HEX NUT ZINC	TBD***
15		3411	10108		3/8"-16X1-1/2" CARRIAGE BOLT ZINC GRADE A307	TBD***

- * QUANTITY DETERMINED BY GATE HEIGHT SEE TABLE BELOW
- ** ONLY IF BARBED WIRE BRACE BAND REQUIRED
- *** SAME NUMBER AS CHAINK LINK TENSION BAND
 - + 6 (IF BARBED WIRE BRACE BAND REQUIRED)

GATE HEIGHT (FT)	NUMBER OF TENSION BANDS
4	6
5	8
6	10
8	14

BARRETTE
Outdoor Living

DRAWN: JS DATE: 09/20/2017 PRPROVED:

DESCRIPTION.
U-BOLT SNG CHLINK CNT DBL TRK
INSTR RD

SHEET 1 OF 13 SCALE:
WEIGHT:

WEIGHT:

BARRETTE
Outdoor Living
APPROVED:

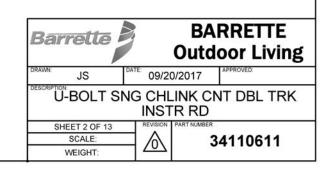
APPROVED

16	34110589				5/8" SHOULDER BOLT 1.25" LONG STEEL	1
17	34110287				1.43" DIA. DERLIN GUIDE WHEEL	1
18	34110215				NYLON WASHER .08x1.25x.75 ID	1
19	34110590				7/16" FLAT WASHER ZINC	2
20	34110591				1/2"-13 FLANGE NUT ZINC	1
21	34110578				5/8"-11X1-3/4 BOLT HEX HD ZINC GRADE 5	1
22	34110579				5/8"-11 HEX NUT ZINC	1
23	34110580				5/8" FLAT WASHER ZINC	2
24	61124157	BK	61124155	MF	BOLT-ON BARB WIRE UPRIGHT	TBD*
25	34110855				SCREW - 5/16-12 X 1-1/2 HWH SDS ZINC	TBD**

- * QUANTITY DETERMINED BY NUMBER OF UPRIGHTS IN THE GATE OPENING
- ** NUMBER OF ITEMS FROM ROW 24 MULTIPLIED BY 2

NOTES:

- 1.) ITEM #16 TO #20 IS PART OF 61123551 HARDWARE KIT (SEE ITEM 2)
- 2.) ITEM #21 TO #23 IS PART OF 61123135 HARDWARE KIT (SEE ITEM 3)
- 3.) U-BOLTS, NUTS AND WASHERS PROVIDED WITH BRACKETS AND RECEIVER.
- 4.) FOR MATTE BLACK KITS USE BLACK SCREWS
- 5.) FOR MATTE BRONZE KITS USE LIGHT BRONZE SCREWS

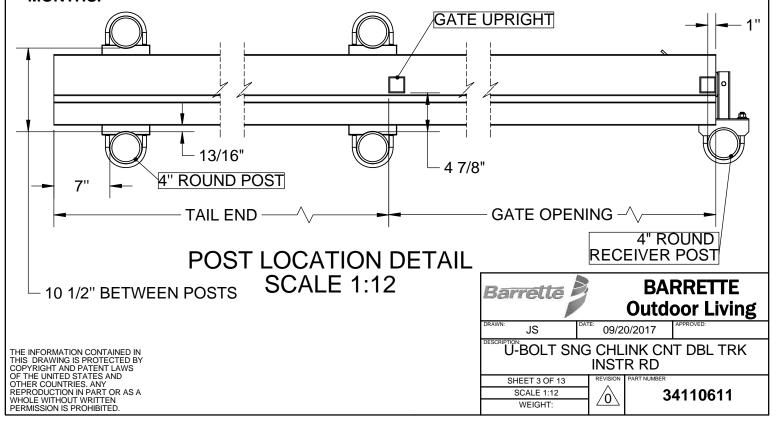


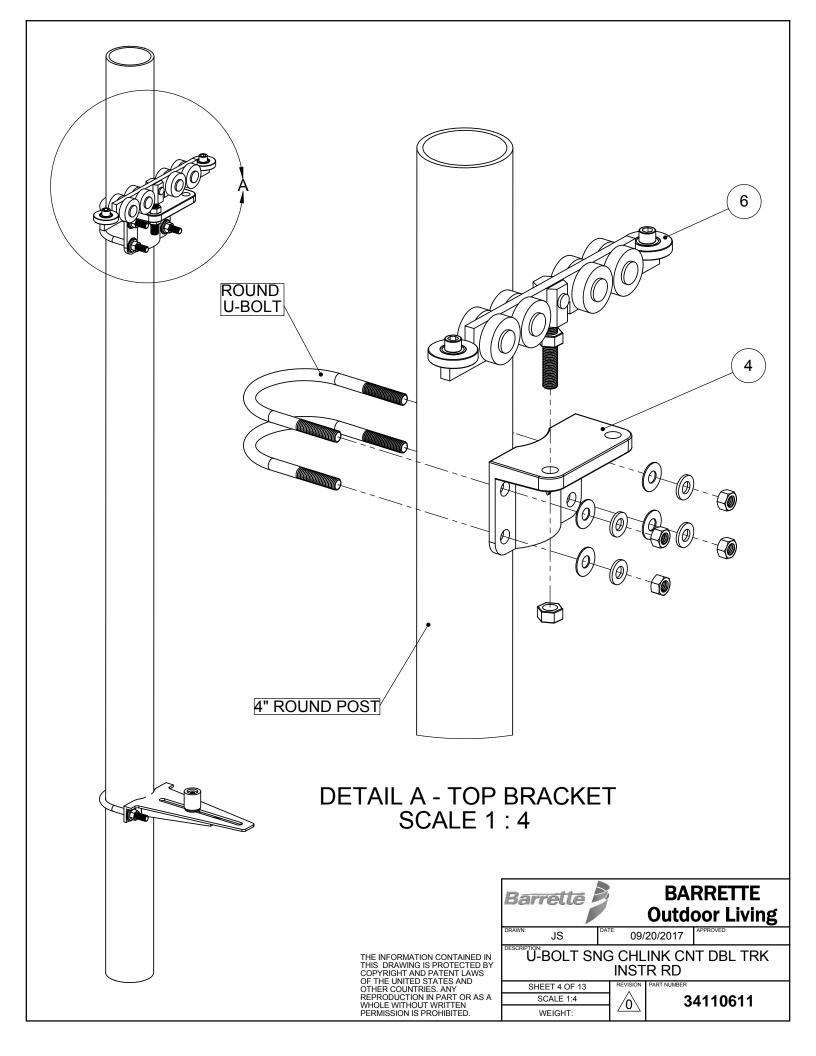
INSTALLATION PROCEDURE:

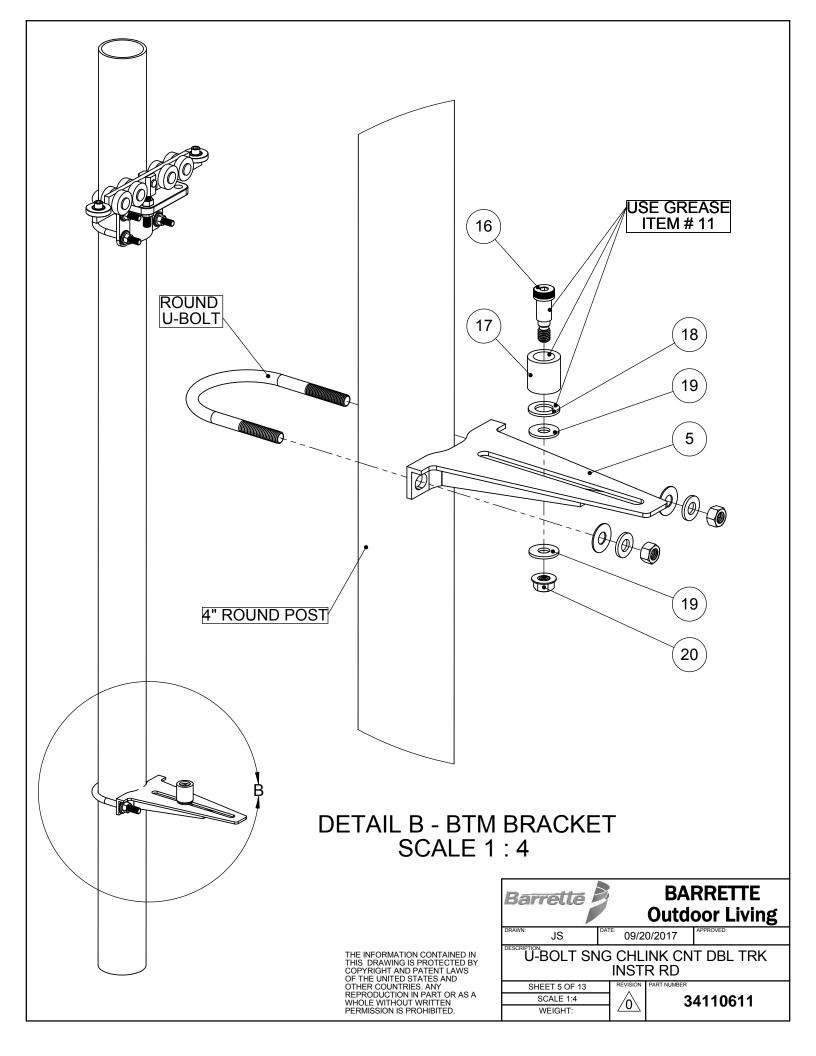
- 1.SET 4" ROUND POSTS IN THE GROUND SEE POST LOCATION BELOW.
- 2.INSTALL TOP BRACKET (ITEM #4) AND WHEEL TROLLEY (ITEM #6) SEE SHEET 4
- 3.INSTALL BTM BRACKET (ITEM #5) AND GUIDE WHEEL (ITEM #17) SEE SHEET 5
- 4.PLACE GATE IN THE POSITION SLIDE GATE TOP TRACK INTO WHEEL TROLLEY (ITEM #6) AND BTM ROLLER GUIDE ON GUIDE WHEEL (ITEM #17) SEE SHEET 6
- 5.INSTALL CHAINLINK RECEIVER ROUND (ITEM #7) SEE SHEET 7
- 6.INSTALL GATE STOP (BOLT-ITEM #21,NUT- ITEM #22,WASHERS-ITEM # 23) ON THE END OF THE TRACK SEE SHEET 8 (ONE GATE STOP REQUIRED ONLY PER LEAF)
- 7.INSTALL COVER-TOP TRACK (ITEM #8) ON THE END OF THE TOP TRACK SEE SHEET 9
- 8.INSTALL COVER-BTM FRAME (ITEM #9) ON THE END OF THE BTM FRAME SEE SHEET 10
- 9.INSTALL TENSION BANDS (ITEM #12) ON THE UPRIGHT SEE SHEET 11 (IF REQUIRED)
- 10.INSTALL BARBED WIRE TENSION UPRIGHTS (ITEM #24) ON TOP TRACK. UPRIGHTS NEEDS TO BE WELDED (BY MANUFACTURER) OR BOLTED (BY CUSTOMER) SEE SHEET 12 (IF REQUIRED)
- 11.INSTALL BARBED WIRE TENSION BANDS (ITEM #13) ON THE UPRIGHT SEE SHEET 13 (IF REQUIRED)

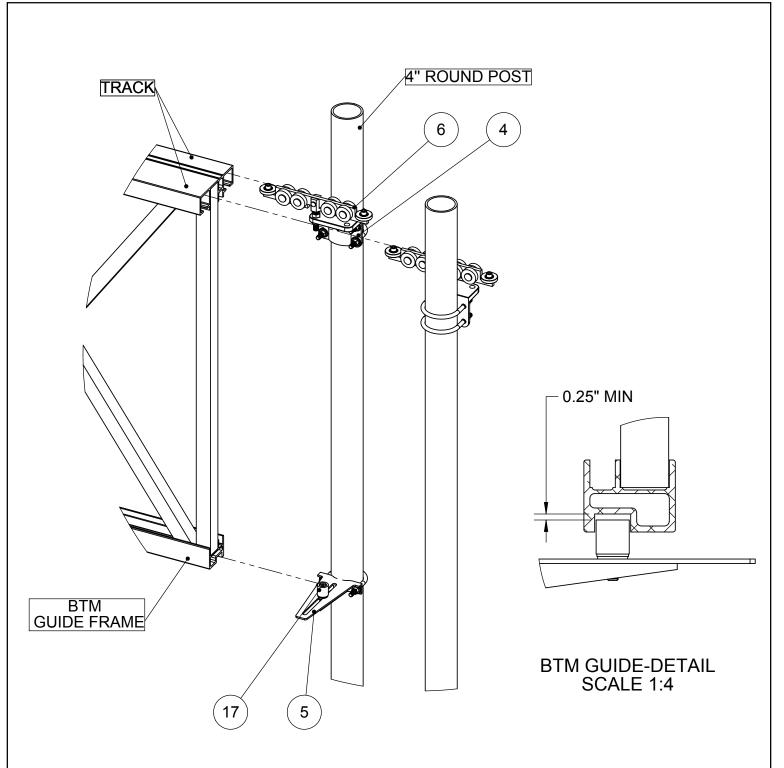
NOTE:

- APPLY GREASE (ITEM #11) ON THE SHOULDER BOLTS (ITEM #16), INSIDE GUIDE WHEELS (ITEM #17) AND TOP OF NYLON WASHER (ITEM #18). MAINTAIN GREASE EVERY 4 TO 6 MONTHS.



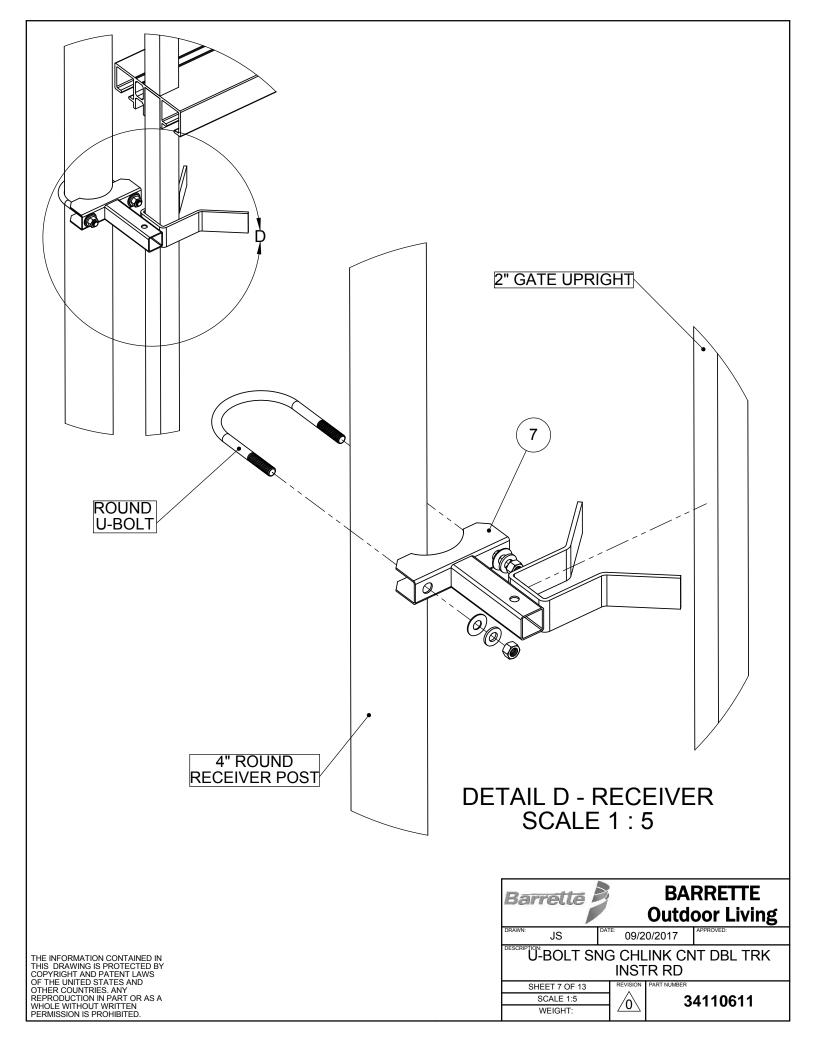


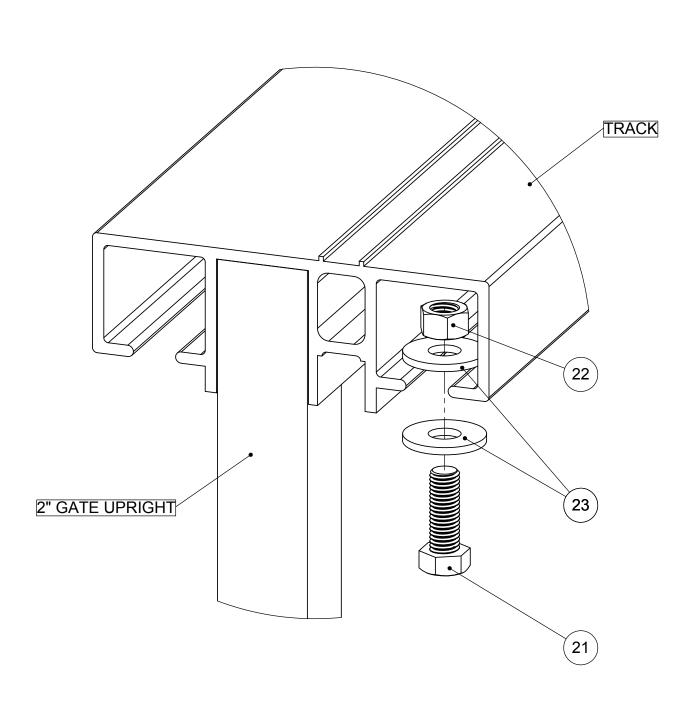




DETAIL C - GATE POSITIONING SCALE 1 : 12

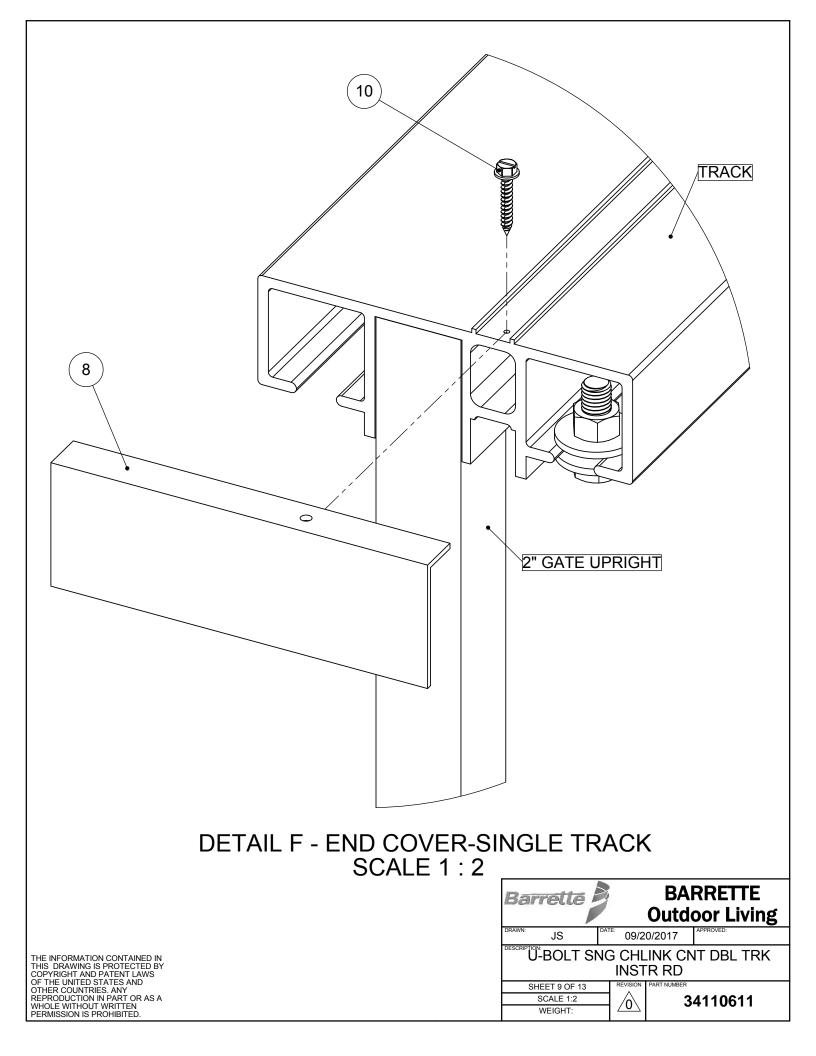


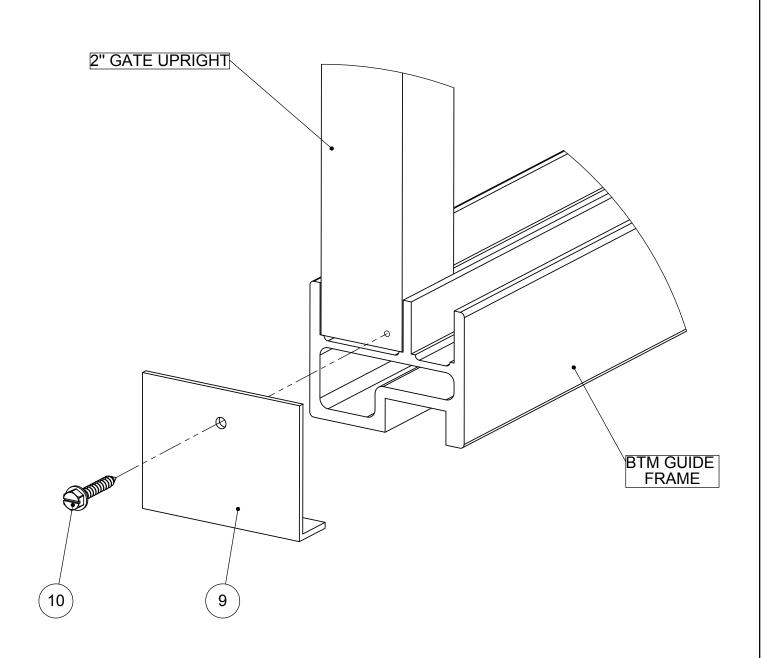




DETAIL E - GATE STOP SCALE 1 : 2

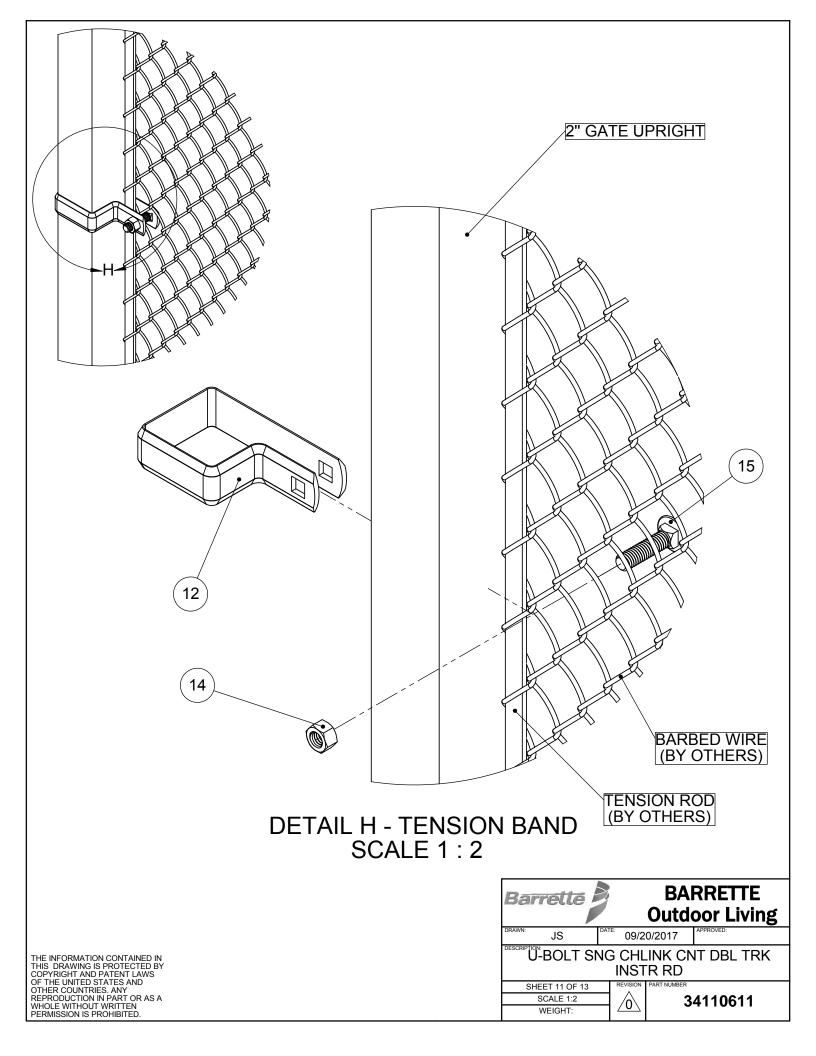


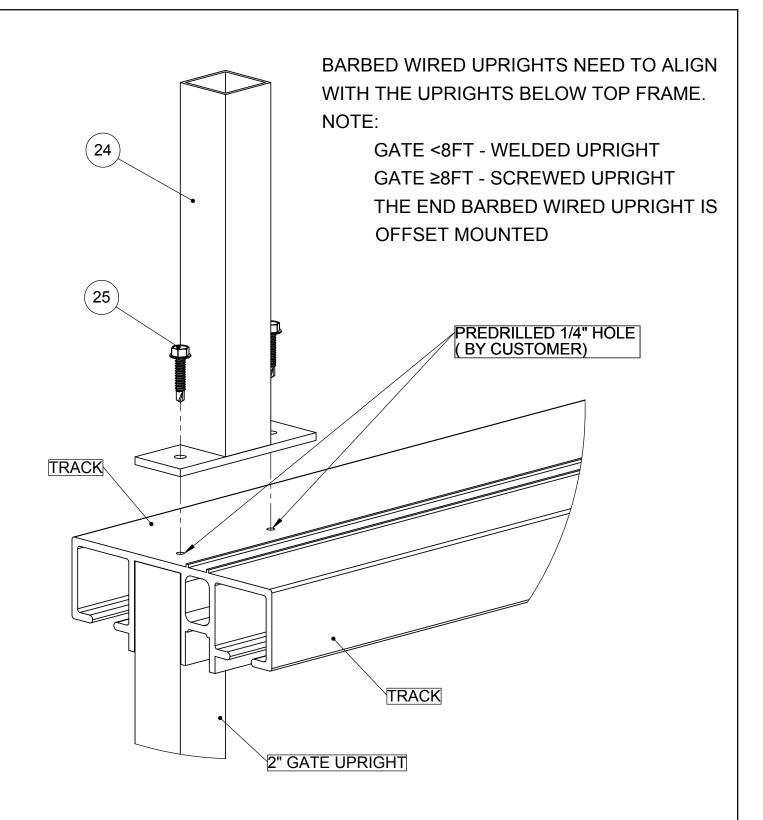




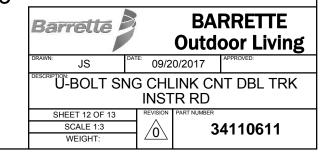
DETAIL G - END COVER-BTM GUIDE FRAME SCALE 1 : 2

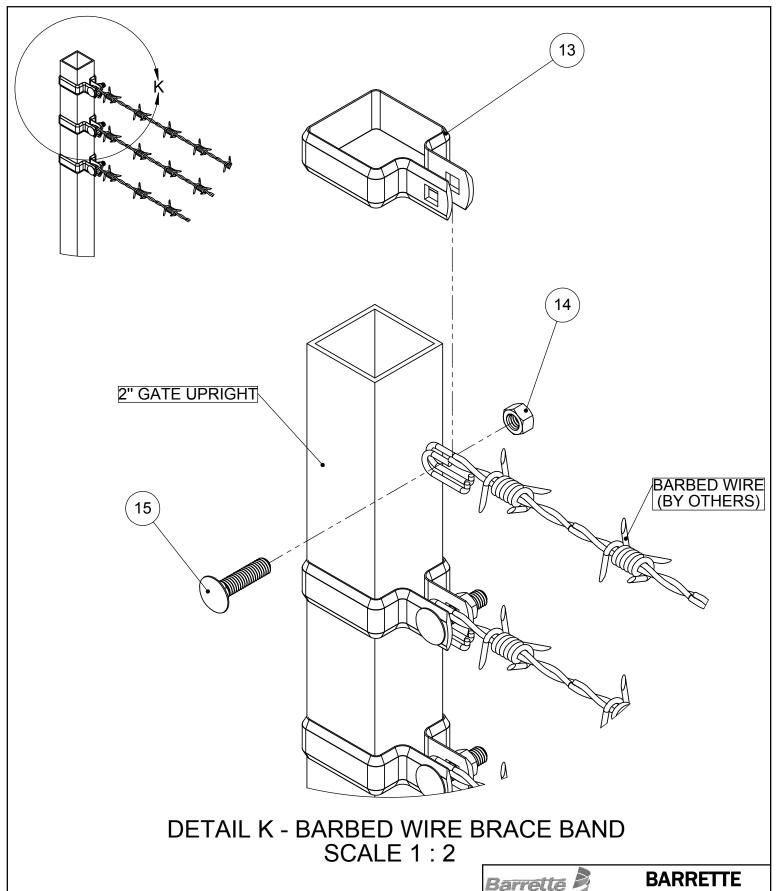






DETAIL J - BARBED WIRE UPRIGHT SCALE 1:3





THE INFORMATION CONTAINED IN THIS DRAWING IS PROTECTED BY COPYRIGHT AND PATENT LAWS OF THE UNITED STATES AND OTHER COUNTRIES. ANY REPRODUCTION IN PART OR AS A WHOLE WITHOUT WRITTEN PERMISSION IS PROHIBITED.

BARRETTE Outdoor Living

DRAWN: JS DATE: 09/20/2017 APPROVED:

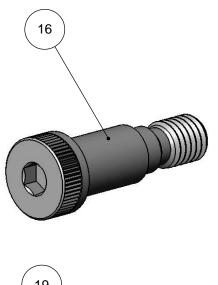
U-BOLT SNG CHLINK CNT DBL TRK INSTR RD

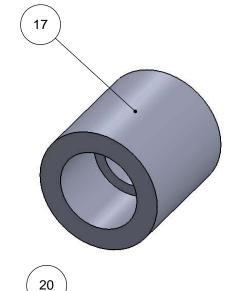
0

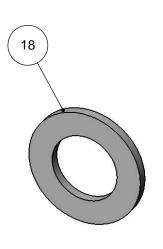
SHEET 13 OF 13 SCALE 1:2 WEIGHT:

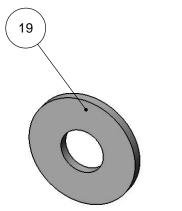
34110611

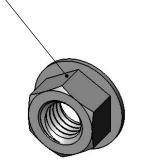
ITEM#	PART#	DESCRIPTION	QTY
16	34110589	5/8" SHOULDER BOLT 1.25" LONG STEEL	1
17	34110287	1.43" DIA. DERLIN GUIDE WHEEL	1
18	34110215	NYLON WASHER .08x1.25x.75 ID	1
19	34110590	7/16" FLAT WASHER ZINC	2
20	34110591	1/2"-13 FLANGE NUT ZINC	1











NOTE: KIT ASSEMBLED AT HARDWARE DEPARTMENT.



ITEM#	PART#	DESCRIPTION	QTY
21	34110578	5/8"-11X1-3/4 BOLT HEX HD ZINC GRADE 5	1
22	34110579	5/8"-11 HEX NUT ZINC	1
23	34110580	5/8" FLAT WASHER ZINC	2

