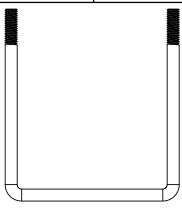


# **U-BOLT SINGLE CANTILEVER**

# SINGLE SIDE TRACK LWR INT GUIDE Installation Kit - Instructions 6"

SKU	COLOR
61123091	BEIGE
61123092	BLACK
61123093	FLORIDA BRONZE
61123094	GREEN
61123095	GRAY
61123096	LIGHT BRONZE
61118992	MATTE BLACK
61111348	MILL
61118993	MATTE BRONZE
61123097	WHITE





© 2018, Barrette Outdoor Living

ITEM#	PART#				DESCRIPTION	QTY
1	34110410				U-BOLT SINGLE CANTILEVER SINGLE SIDE TRACK LOWER INTERIOR GUIDE 6" -INSTRUCTIONS	1
2	34110400				U-BOLT SINGLE CANTILEVER SINGLE SIDE TRACK LOWER INTERIOR GUIDE 6" -HARDWARE KIT	1
3	61123135			9	HARDWARE KIT CANTILEVER GATE STOP	1
	61123010	BG	61123015	LB		
	61123011	вк	61119105	MB	U-BOLT SIDE TROLLEY BRACKET 6"	
4	61123012	BZ	61111354	MF		2
	61123013	GR	61119106	MZ		
	61123014	GY	61123016	WH		
	61123024	BG	61123029	LB		
	61123025	BK	61119109	MB		
5	61123026	BZ	61111356	MF	U-BOLT BTM GUIDE BRACKET 6"	2
	61123027	GR	61119110	MZ		
	61123028	GY	61123030	WH		
6	0 0 0 0 0 0 0 0 0 0 0 0 0 0 0 0 0 0 0 0			TROLLEY 4 WHEEL TA-100	2	
	61112927	BG	61112932	LB	T-SLOT RECEIVER POST 6"	
	61112928	BK	61119101	MB		
7	61112929	BZ	61111352	MF		1
	61112930	GR	61119102	MZ		
	61112931	GY	61112933	WH	1	
	61111173	BG	61111178	LB	T-SLOT RECEIVER GATE	1
	61111174	ВК	61119093	MB		
8	61111175	BZ	61111179	MF		
	61111176	GR	61119094	MZ		
	61111177	GY	61111180	WH		
	73022729	BG	61111036	LB	COVER CANTILEVER GATE TRACK	1
	73022730	ВК	61119087	MB		
9	73022731	BZ	61111037	MF		
	73022732	GR	61119088	MZ		
	61111035	GY	73022733	WH		
10	34110287		4750000000000	1.43" DIA. DERLIN GUIDE WHEEL	2	
	73022816	BG	73023210	GY	SCREW #14X1-1/2 HX HD SDS 410 SS	10
0.00	73022817	ВК	73022820	LB		
11	73022818	BZ	73022415	MF		
	73022819	GR	73022821	WH		



THE INFORMATION CONTAINED IN THIS DRAWING IS PROTECTED BY COPYRIGHT AND PATENT LAWS OF THE UNITED STATES AND OTHER COUNTRIES. ANY REPRODUCTION IN PART OR AS A WHOLE WITHOUT WRITTEN PERMISSION IS PROHIBITED.

	73022648	BG	73022652	GY	SCREW#10X1 HX HD SDS 410 SS	
12	73022649	BK	73022653	LB		
12	73022650	BZ	73022337	MF		4
	73022651	GR	73022655	WH		
13	34110341				GREASE 3 OZ.	1
14	34110444				U-BOLT 1/2"-13x6" SQ ZINC	8
15	34110251				1/2" SPLIT LOCK WASHER ZINC	16
16	34110252				1/2"-13 HEX NUT ZINC	18
17	34110257				5/8" SHOULDER BOLT 1" LONG STEEL	2
18	34110215				NYLON WASHER .08x1.25x.75 ID	2
19	34110256				3/8"-16x3" CARRIAGE BOLT ZINC GRADE A307	2
20	34110107				3/8"-16 HEX NUT ZINC	2
21	34110281				3/8" WASHER ZINC	2
22	34110578				5/8"-11X1-3/4 BOLT HEX HD ZINC GRADE 5	1
23	34110579				5/8"-11 HEX NUT ZINC	1
24	34110580				5/8" FLAT WASHER ZINC	2

#### NOTE:

- 1.) ITEM #14 TO #21 IS PART OF 34110400 HARDWARE KIT ( SEE SHEET 1-ITEM 2)
- 2.) ITEM #22 TO #24 IS PART OF 61123135 HARDWARE KIT ( SEE SHEET 1-ITEM 3)
- 3.) FOR MATTE BLACK KITS USE BLACK SCREWS
- 4.) FOR MATTE BRONZE KITS USE LIGHT BRONZE SCREWS

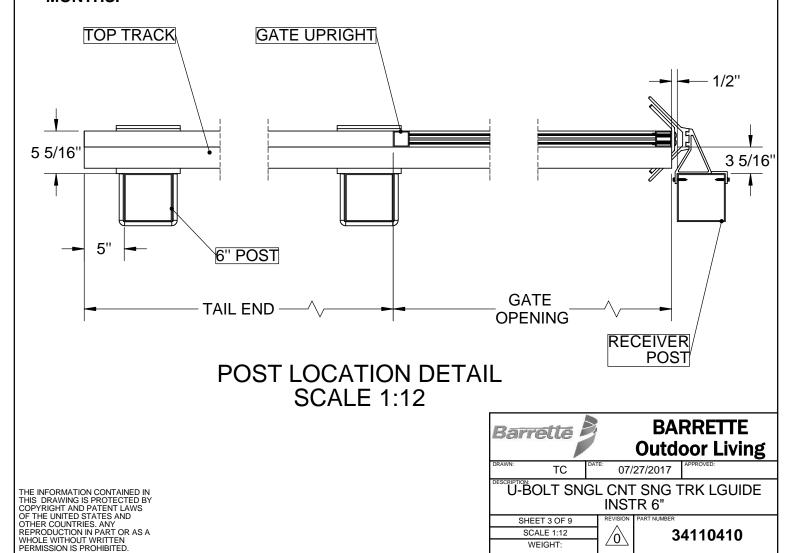


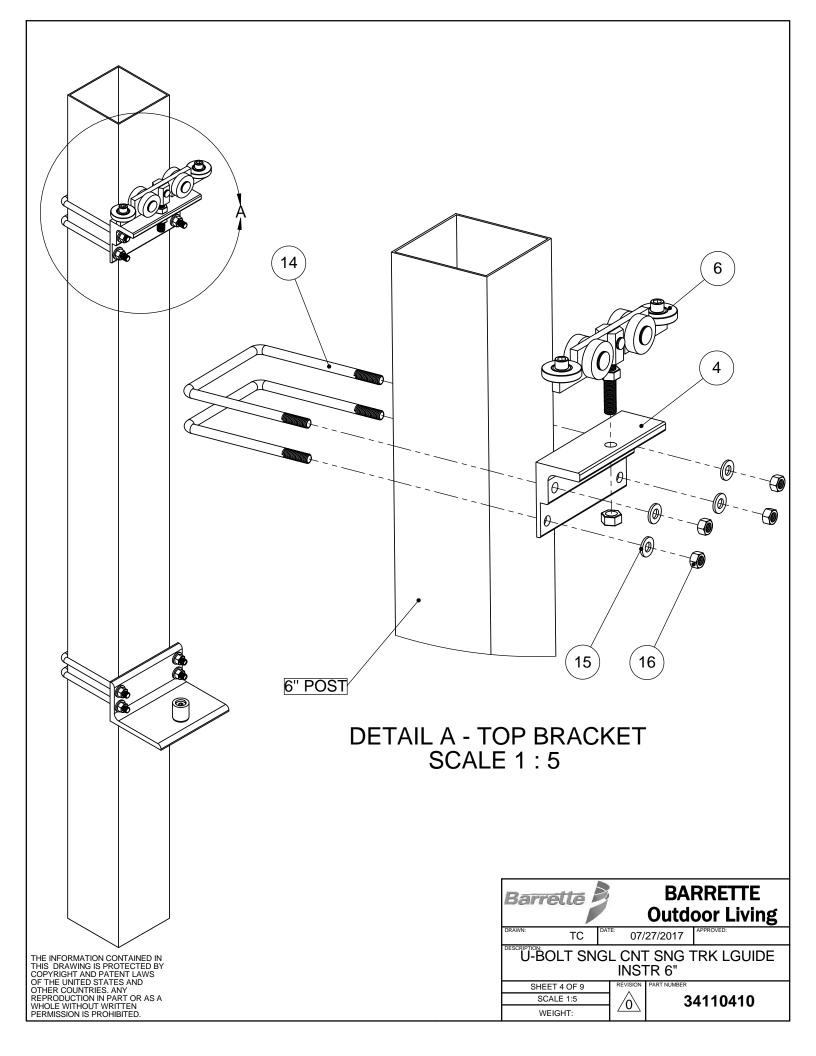
### **INSTALLATION PROCEDURE:**

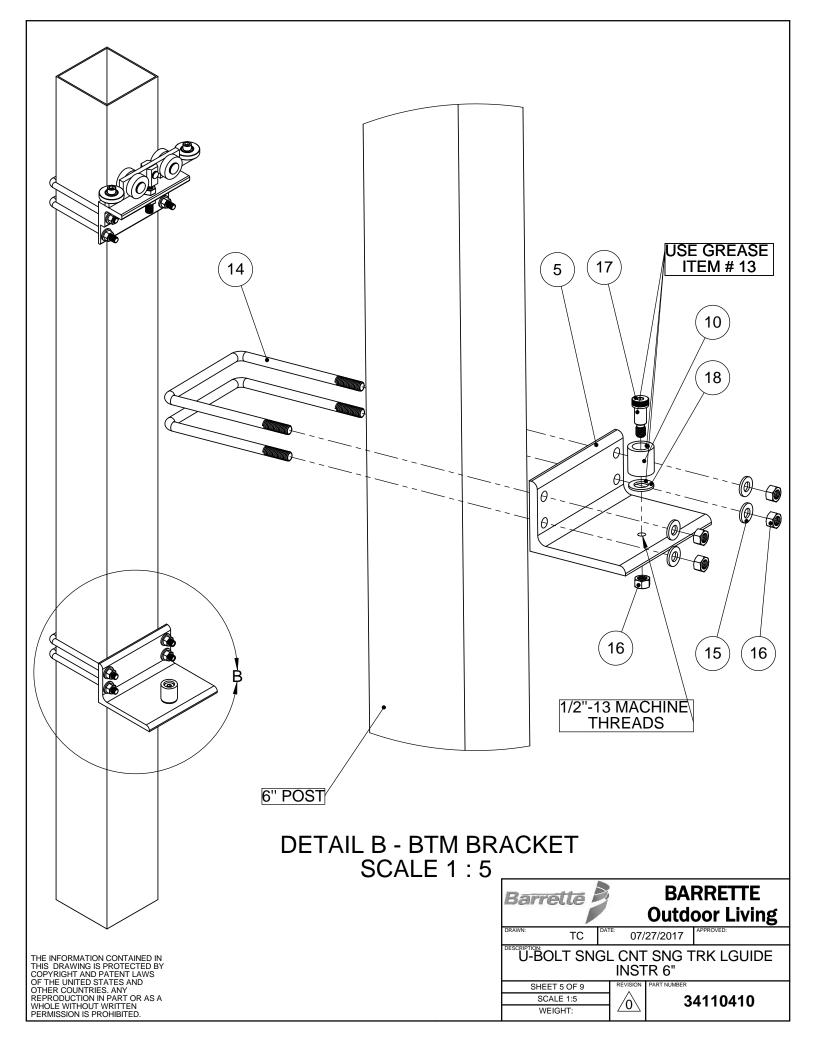
- 1.SET 6" POSTS IN THE GROUND SEE POST LOCATION BELOW.
- 2.INSTALL TOP BRACKET (ITEM #4) AND WHEEL TROLLEY (ITEM #6) SEE SHEET 4
- 3.INSTALL BTM BRACKET (ITEM #5) AND GUIDE WHEEL (ITEM #10) SEE SHEET 5
- 4.PLACE GATE IN THE POSITION SLIDE GATE TOP TRACK INTO WHEEL TROLLEY (ITEM #6) AND BTM ROLLER GUIDE ON GUIDE WHEEL (ITEM #10) SEE SHEET 6
- 5.INSTALL POST RECEIVER (ITEM #7) AND GATE RECEIVER (ITEM #8) SEE SHEET 7
- 6.INSTALL GATE STOP (BOLT-ITEM #22, NUT- ITEM #23, WASHERS-ITEM # 24) ON THE END OF THE RACK SEE SHEET 8 ( ONE GATE STOP REQUIRED ONLY PER LEAF)
- 7.INSTALL COVER TRACK (ITEM #9) ON THE END OF THE TRACK SEE SHEET 9

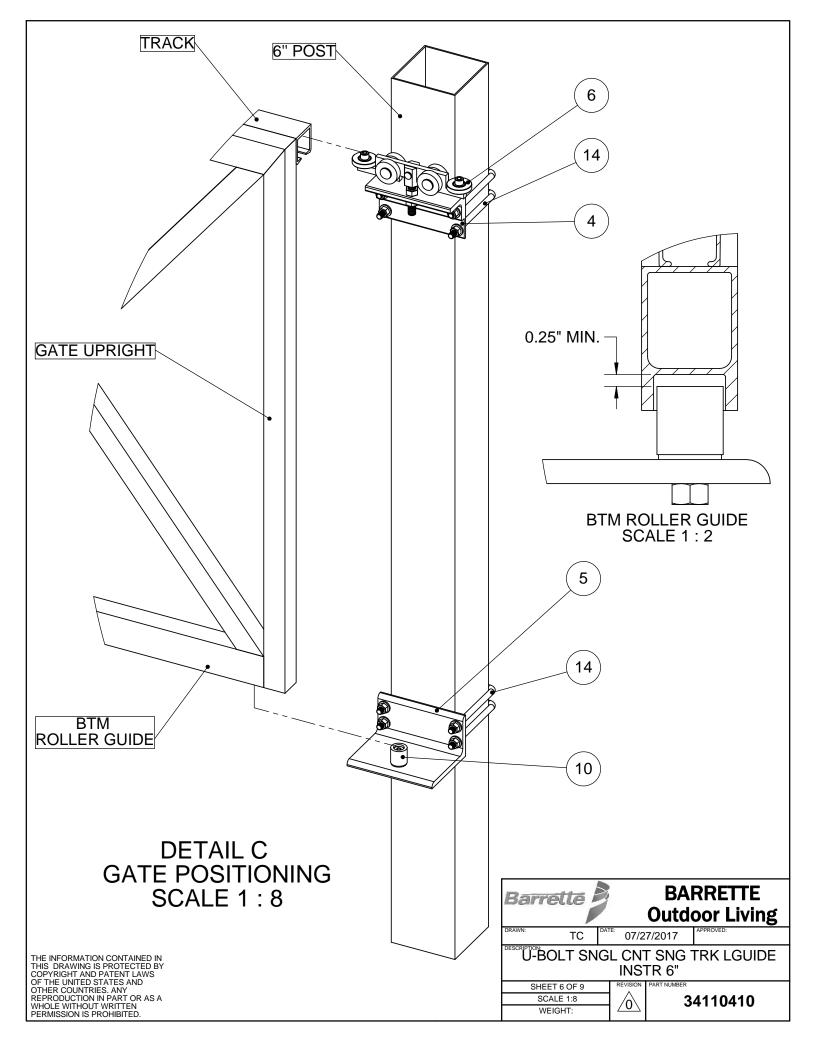
### NOTE:

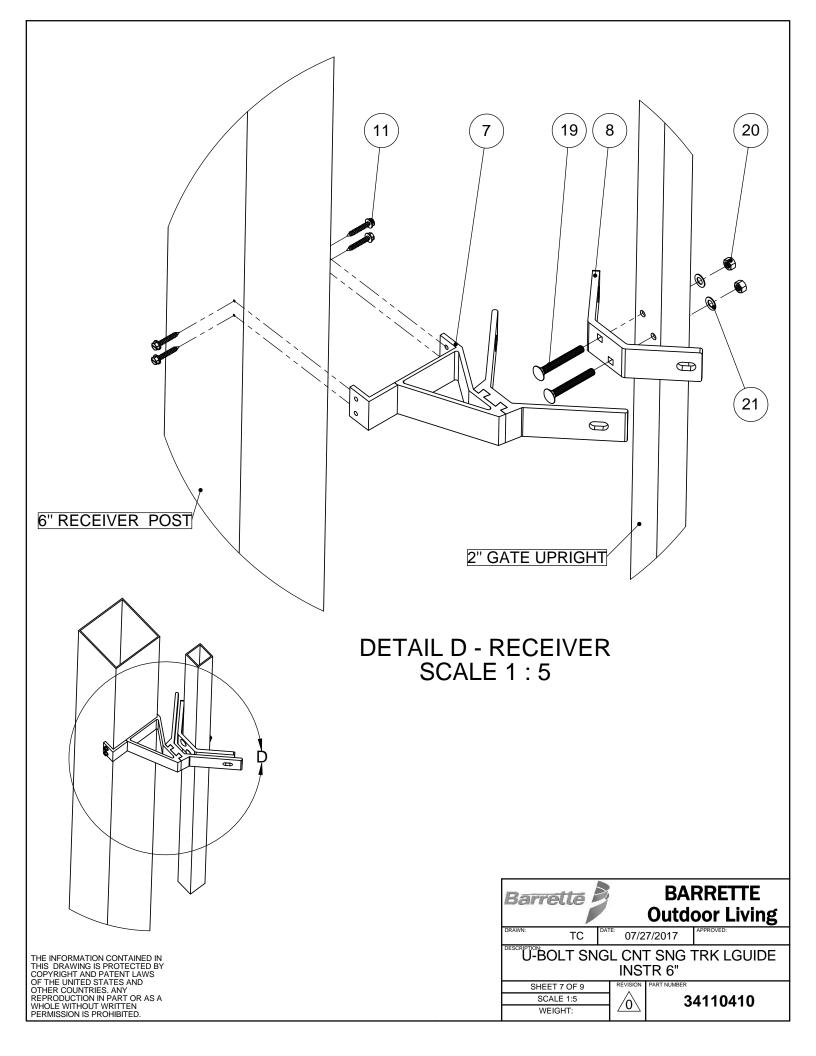
- APPLY GREASE (ITEM #13) ON THE SHOULDER BOLTS (ITEM #17), INSIDE GUIDE WHEELS (ITEM # 10) AND TOP OF NYLON WASHER (ITEM #18). MAINTAIN GREASE EVERY 4 TO 6 MONTHS.

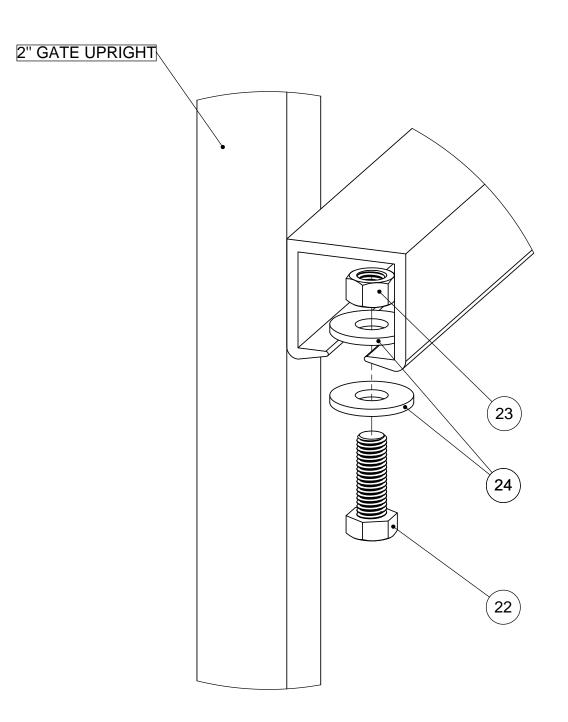








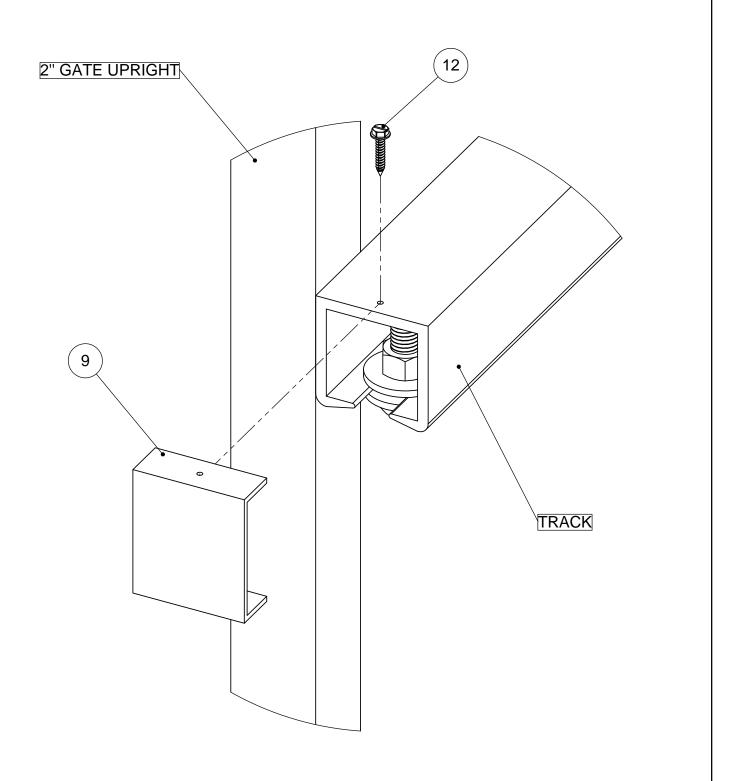




DETAIL E - GATE STOP SCALE 1 : 2



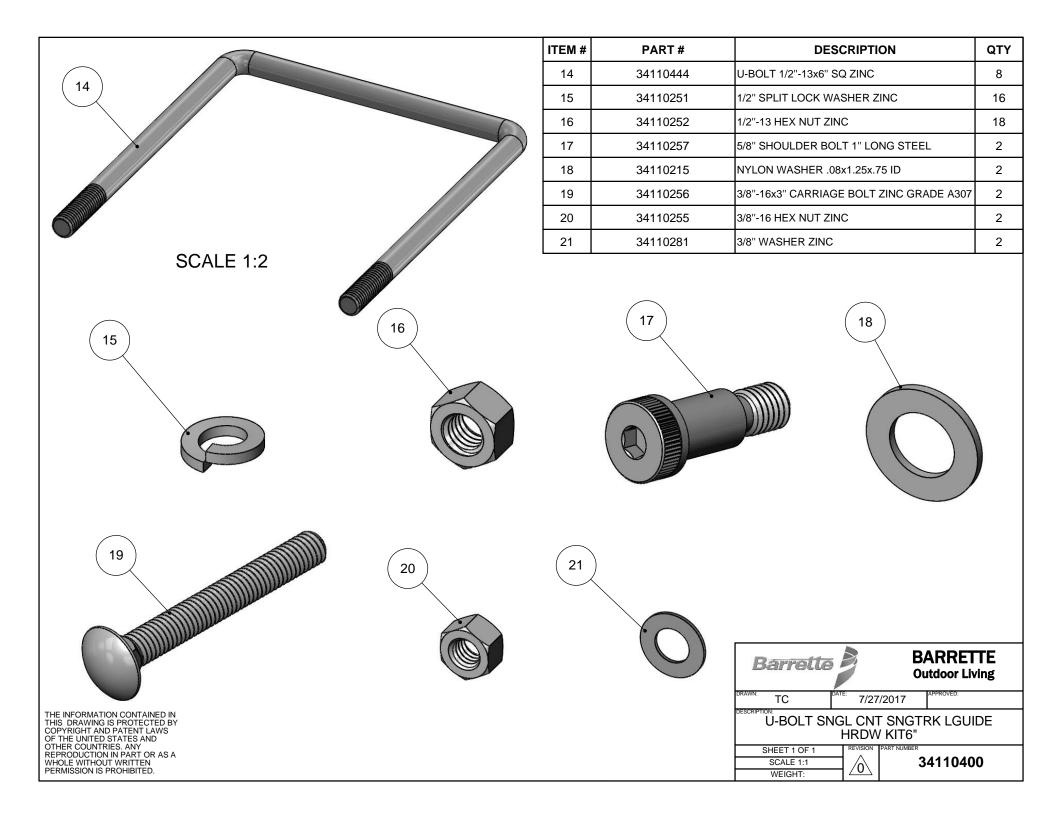
THE INFORMATION CONTAINED IN THIS DRAWING IS PROTECTED BY COPYRIGHT AND PATENT LAWS OF THE UNITED STATES AND OTHER COUNTRIES. ANY REPRODUCTION IN PART OR AS A WHOLE WITHOUT WRITTEN PERMISSION IS PROHIBITED.



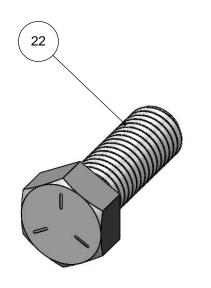
## DETAIL F - COVER TRACK SCALE 1 : 2

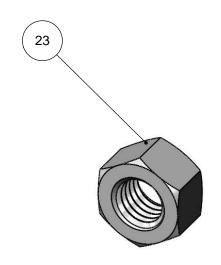


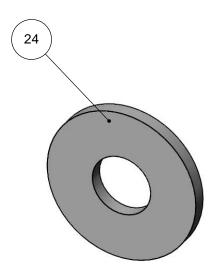
THE INFORMATION CONTAINED IN THIS DRAWING IS PROTECTED BY COPYRIGHT AND PATENT LAWS OF THE UNITED STATES AND OTHER COUNTRIES. ANY REPRODUCTION IN PART OR AS A WHOLE WITHOUT WRITTEN PERMISSION IS PROHIBITED.



ITEM#	PART#	DESCRIPTION	QTY
22	34110578	5/8"-11X1-3/4 BOLT HEX HD ZINC GRADE 5	1
23	34110579	5/8"-11 HEX NUT ZINC	1
24	34110580	5/8" FLAT WASHER ZINC	2







THE INFORMATION CONTAINED IN THIS DRAWING IS PROTECTED BY COPYRIGHT AND PATENT LAWS OF THE UNITED STATES AND OTHER COUNTRIES. ANY REPRODUCTION IN PART OR AS A WHOLE WITHOUT WRITTEN PERMISSION IS PROHIBITED.



SHEET 1 OF 1 REVISION PART NUMBER

SCALE 1:1
WEIGHT:

61123135