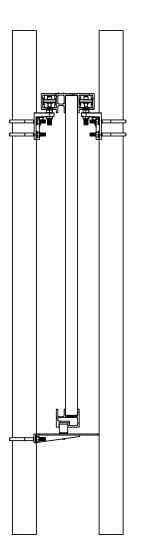


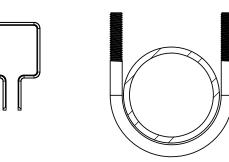
U-BOLT DOUBLE CHAINLINK CANTILEVER

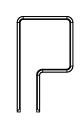
DOUBLE TRACK LWR INT GUIDE W/ 4" ROUND POST

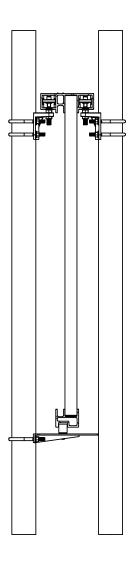
Installation Kit - Instructions 4"



SKU	COLOR
61123544	BEIGE
61123545	BLACK
61123546	FLORIDA BRONZE
61123547	GREEN
61123548	GRAY
61123549	LIGHT BRONZE
61119085	MATTE BLACK
61123266	MILL
61119086	MATTE BRONZE
61123550	WHITE

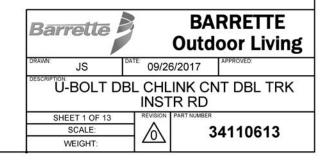








ITEM#		PAI	RT#		DESCRIPTION	QTY
1		3411	0613		U-BOLT DBL CHAINLINK CANTILEVER DBL TRACK LOWER INTERIOR GUIDE WITH ROUND POST -INSTR	1
2		6112	23551		HARDWARE KIT - CHLINK RD POST GUIDE BRKT	4
3		6112	23135		HARDWARE KIT CANTILEVER GATE STOP	2
4		6111	2841		HARDWARE KIT T-SLOT RECEIVER	1
5		3411	0214		TROLLEY BRACKET ROUND POST	8
6		3411	0629		CHLINK RD POST GUIDE BRACKET W/O ROLLERS	4
7		7302	2674		8 WHEEL TROLLEY	8
	61111046	BG	61111170	LB		
	61111047	ВК	61119091	МВ		
8	61111048	BZ	61111171	MF	T-SLOT RECEIVER DBL	1
	61111049	GR	61119092	MZ		
	61111169	GY	61111172	WH		
	61111173	BG	61111178	LB		
	61111174	BK	61119093	MB	1	
9	61111175	BZ	61111179	MF	T-SLOT RECEIVER GATE	1
	61111176	GR	61119094	MZ		
	61111177	GY	61111180	WH		
	61123151	BG	61123156	LB		
	61123152	BK	61119113	MB	1	
10	61123153	BZ	61123157	MF	CHAINLINK COVER - DOUBLE TRACK	2
	61123154	GR	61119051	MZ	1	
	61123155	GY	61123158	WH	1	
	61123159	BG	61123164	LB		
	61123160	BK	61119052	МВ]	
11	61123161	BZ	61123165	MF	CHAINLINK COVER - BTM GUIDE FRAME	2
	61123162	GR	61119053	MZ		
	61123163	GY	61123166	WH		
	73022816	BG	73026018	GY		
10	73022817	BK	73022820	LB	CODE/W #14V4 1/2 UV UD CDC 140 CC	40
12	73022818	BZ	73022415	MF	SCREW #14X1-1/2 HX HD SDS 410 SS	10
	73022819	GR	73022821	WH		
13	•	3411	0341		GREASE 3 OZ.	1



ITEM#	PART#			DESCRIPTION	QTY	
14	61124153	BK	73022455	MF	CHAIN LINK TENSION BAND	TBD*
15	61124154	BK	73022456	MF	BARBED WIRE BRACE BAND	12**
16		3411	0107		3/8"-16 HEX NUT ZINC	TBD***
17		3411	0108		3/8"-16X1-1/2" CARRIAGE BOLT ZINC GRADE A307	TBD***
18		3411	0589		5/8" SHOULDER BOLT 1.25" LONG STEEL	1
19		3411	0287		1.43" DIA. DERLIN GUIDE WHEEL	1
20		3411	0215		NYLON WASHER .08x1.25x.75 ID	1
21		3411	0590		7/16" FLAT WASHER ZINC	2
22		3411	0591		1/2"-13 FLANGE NUT ZINC	1
23	34110578				5/8"-11X1-3/4 BOLT HEX HD ZINC GRADE 5	1
24	34110579				5/8"-11 HEX NUT ZINC	1
25	34110580				5/8" FLAT WASHER ZINC	2
26		34110256			3/8"-16X3" CARRIAGE BOLT ZINC GRADE A307	2
27	34110107				3/8"-16 HEX NUT ZINC	2
28	34110281				3/8" FLAT WASHER ZINC	2
29	73022415				SCREW #14X1-1/2 HX HD SDS 410 SS	5
30	61124157	BK	61124155	MF	BOLT-ON BARB WIRE UPRIGHT	TBD****
31		3411	0855		SCREW - 5/16-12 X 1-1/2 HWH SDS ZINC	TBD****

NOTES:

- 1.) ITEM #18 TO #22 IS PART OF 61123551 HARDWARE KIT (SEE ITEM 2 SHEET 1)
- 2.) ITEM #23 TO #25 IS PART OF 61123135 HARDWARE KIT (SEE ITEM 3 SHEET 1)
- 3.) ITEM #26 TO #29 IS PART OF 61112841 HARDWARE KIT (SEE ITEM 4 SHEET 1)
- 4.) U-BOLTS, NUTS AND WASHERS PROVIDED WITH BRACKETS AND RECEIVER.
- 5.) FOR MATTE BLACK KITS USE BLACK SCREWS
- 6.) FOR MATTE BRONZE KITS USE LIGHT BRONZE SCREWS
- * QUANTITY DETERMINED BY GATE HEIGHT SEE TABLE BELOW
- ** ONLY IF BARBED WIRE BRACE BAND REQUIRED
- *** SAME NUMBER AS CHAINK LINK TENSION BAND
 - + 12 (IF BARBED WIRE BRACE BAND REQUIRED)
- **** QUANTITY DETERMINED BY NUMBER OF UPRIGHTS IN THE GATE OPENING
- ***** NUMBER OF ITEMS FROM ROW 30 MULTIPLIED BY 2

GATE HEIGHT (FT)	NUMBER OF TENSION BANDS-PER SINGLE GATE
4	6
5	8
6	10
8	14

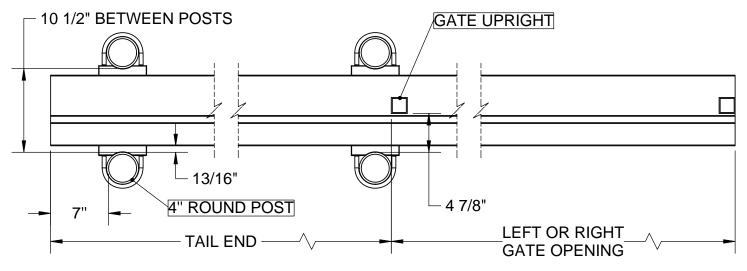
Barrette		BARRETTE utdoor Living
DRAWN: JS	DATE: 09/26/201	17 APPROVED:
U-BOLT	OBL CHLINK INSTR F	CONT DBL TRK
SHEET 2 OF 13	REVISION PART N	NUMBER
SCALE:	$\square \wedge \square$	34110613
WEIGHT:	707	

INSTALLATION PROCEDURE:

- 1.SET 4" ROUND POSTS IN THE GROUND SEE POST LOCATION BELOW.
- 2.INSTALL TOP BRACKET (ITEM #5) AND WHEEL TROLLEY (ITEM #7) SEE SHEET 4
- 3.INSTALL BTM BRACKET (ITEM #6) AND GUIDE WHEEL (ITEM #19) SEE SHEET 5
- 4.PLACE GATE IN THE POSITION SLIDE GATE TOP TRACK INTO WHEEL TROLLEY (ITEM #7) AND BTM ROLLER GUIDE ON GUIDE WHEEL (ITEM #19) SEE SHEET 6
- 5.INSTALL RECEIVER DBL (ITEM #8) AND RECEIVER GATE (ITEM #9)- SEE SHEET 7
- 6.INSTALL GATE STOP (BOLT-ITEM #23,NUT- ITEM #24,WASHERS-ITEM # 25) ON THE END OF THE TRACK SEE SHEET 8 (ONE GATE STOP REQUIRED ONLY PER LEAF)
- 7.INSTALL COVER-TOP TRACK (ITEM #10) ON THE END OF THE TOP TRACK SEE SHEET 9
- 8.INSTALL COVER-BTM FRAME (ITEM #11) ON THE END OF THE BTM FRAME SEE SHEET 10
- 9.INSTALL TENSION BANDS (ITEM #14) ON THE UPRIGHT SEE SHEET 11 (IF REQUIRED)
- 10.INSTALL BARBED WIRE TENSION UPRIGHTS (ITEM #30) ON TOP TRACK. UPRIGHTS NEEDS TO BE WELDED (BY MANUFACTURER) OR BOLTED (BY CUSTOMER) SEE SHEET 12 (IF REQUIRED)
- 11.INSTALL BARBED WIRE TENSION BANDS (ITEM #15) ON THE UPRIGHT SEE SHEET 13 (IF REQUIRED)

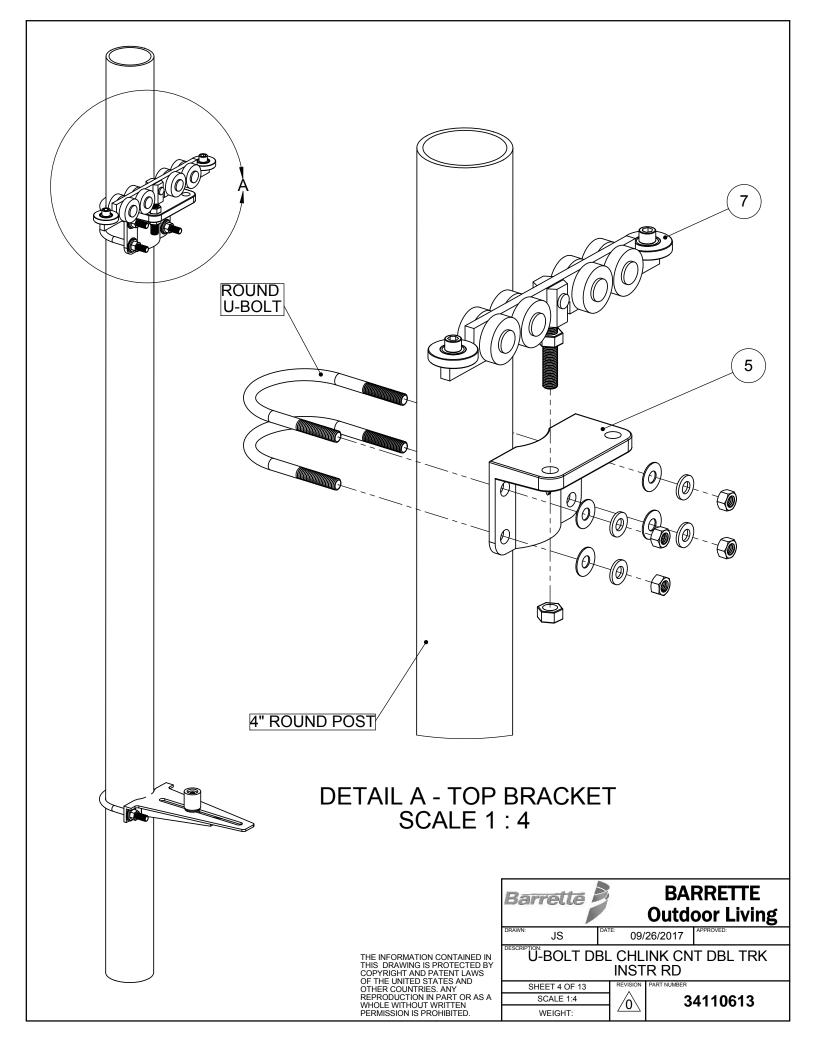
NOTE:

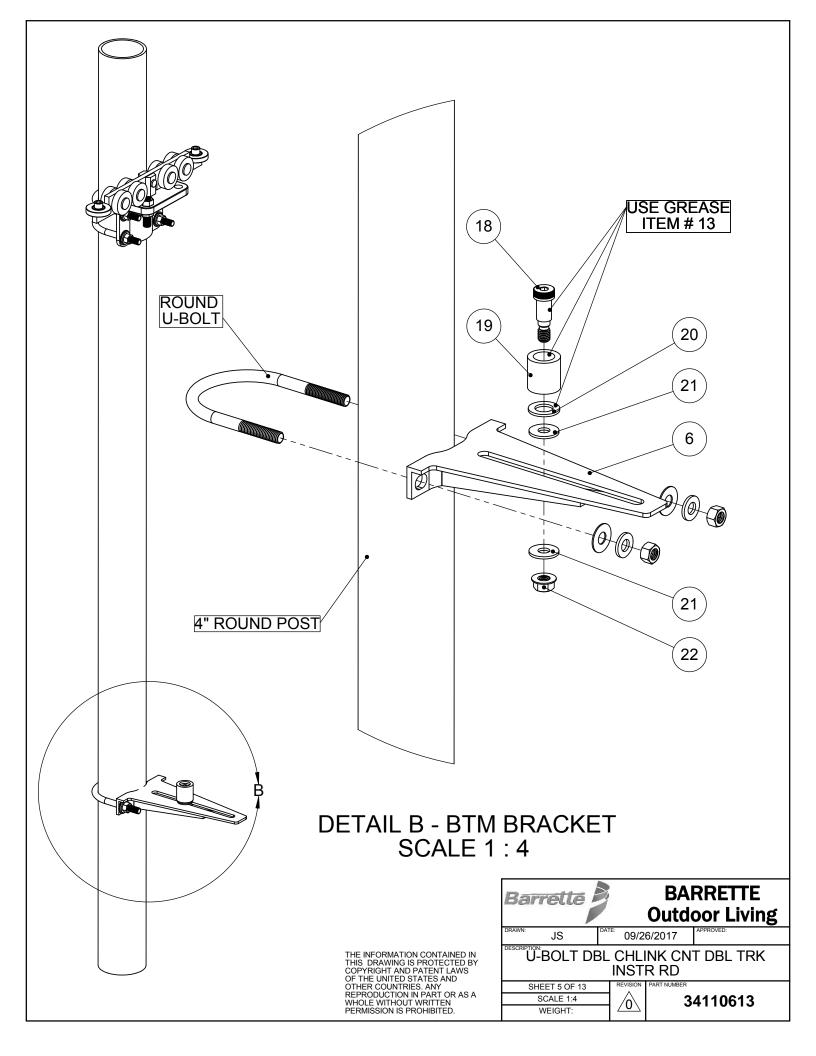
- APPLY GREASE (ITEM #13) ON THE SHOULDER BOLTS (ITEM #18), INSIDE GUIDE WHEELS (ITEM #19) AND TOP OF NYLON WASHER (ITEM #20). MAINTAIN GREASE EVERY 4 TO 6 MONTHS.

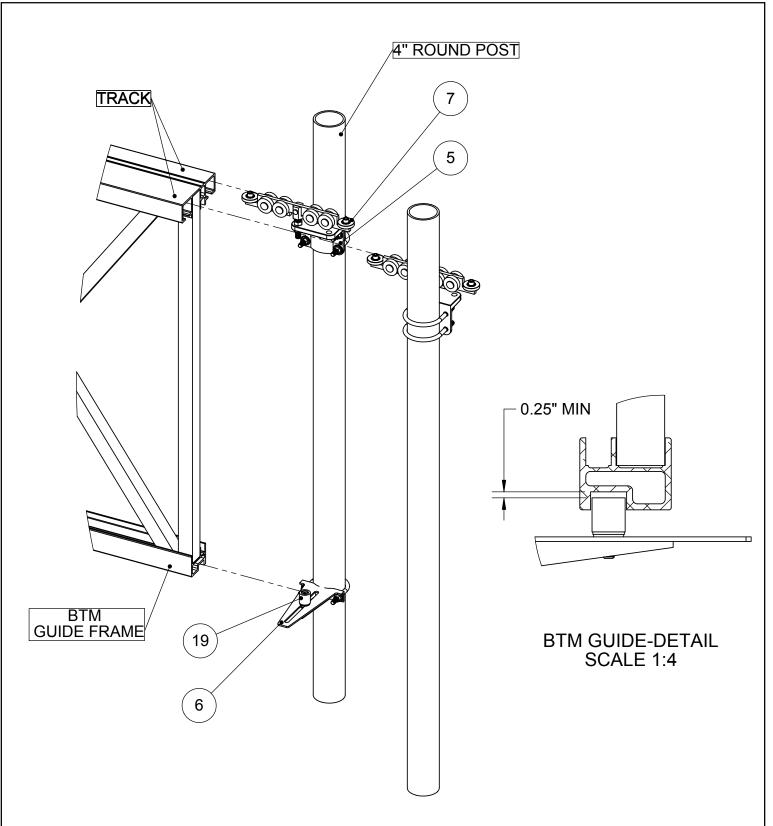


POST LOCATION DETAIL SCALE 1:12

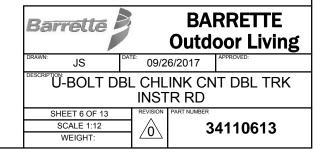


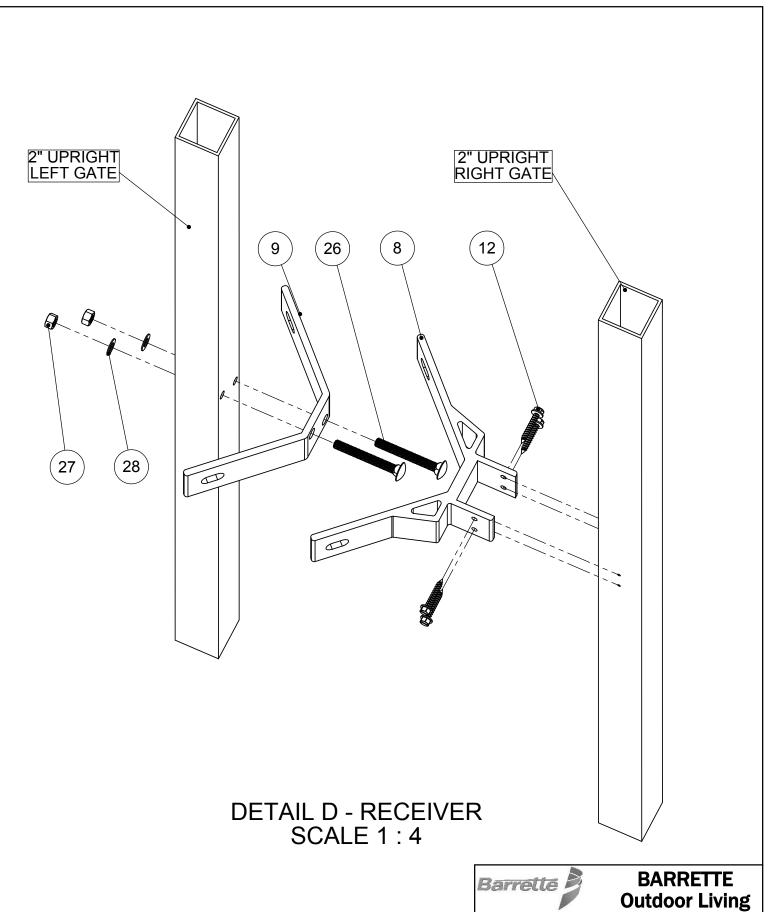






DETAIL C - GATE POSITIONING SCALE 1 : 12





DRAWN: JS DATE: 09/26/2017 PAPPROVED:

DESCRIPTION: OPERATOR OF 13

SCALE 1:4

WEIGHT: DATE: 09/26/2017 PAPPROVED:

SHEET 7 OF 13

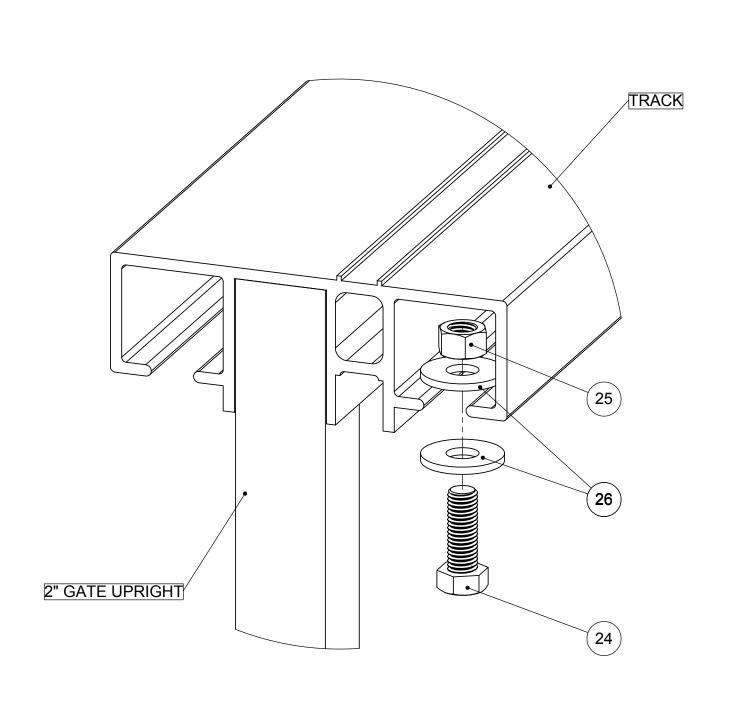
SCALE 1:4

WEIGHT: APPROVED:

PAPPROVED:

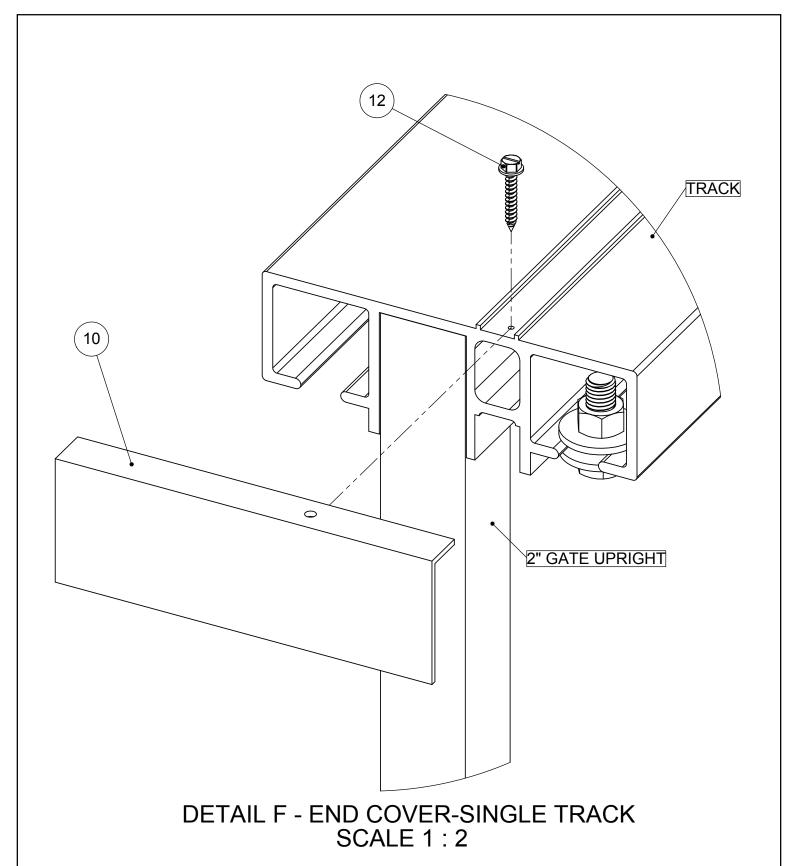
APPROVED:

APP

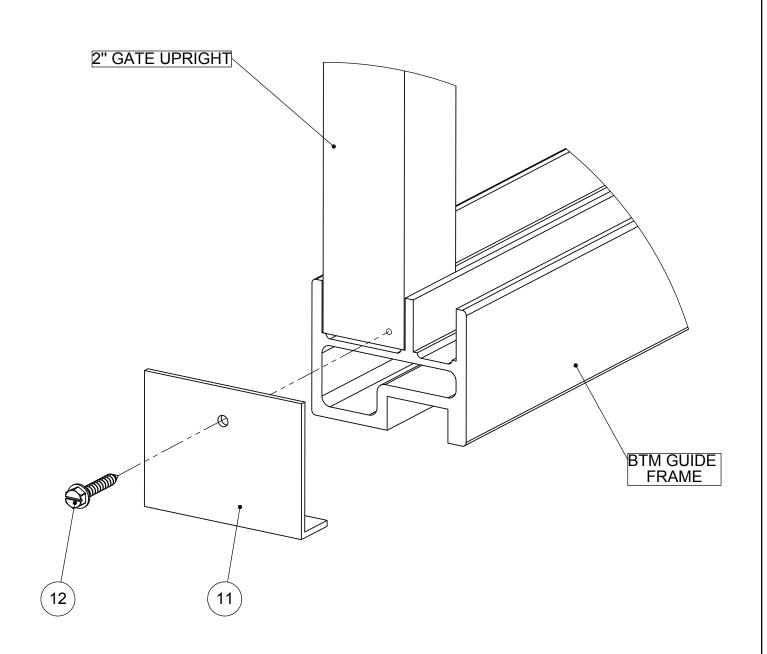


DETAIL E - GATE STOP SCALE 1 : 2

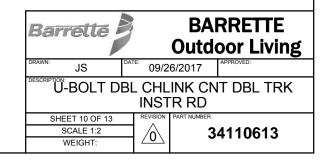


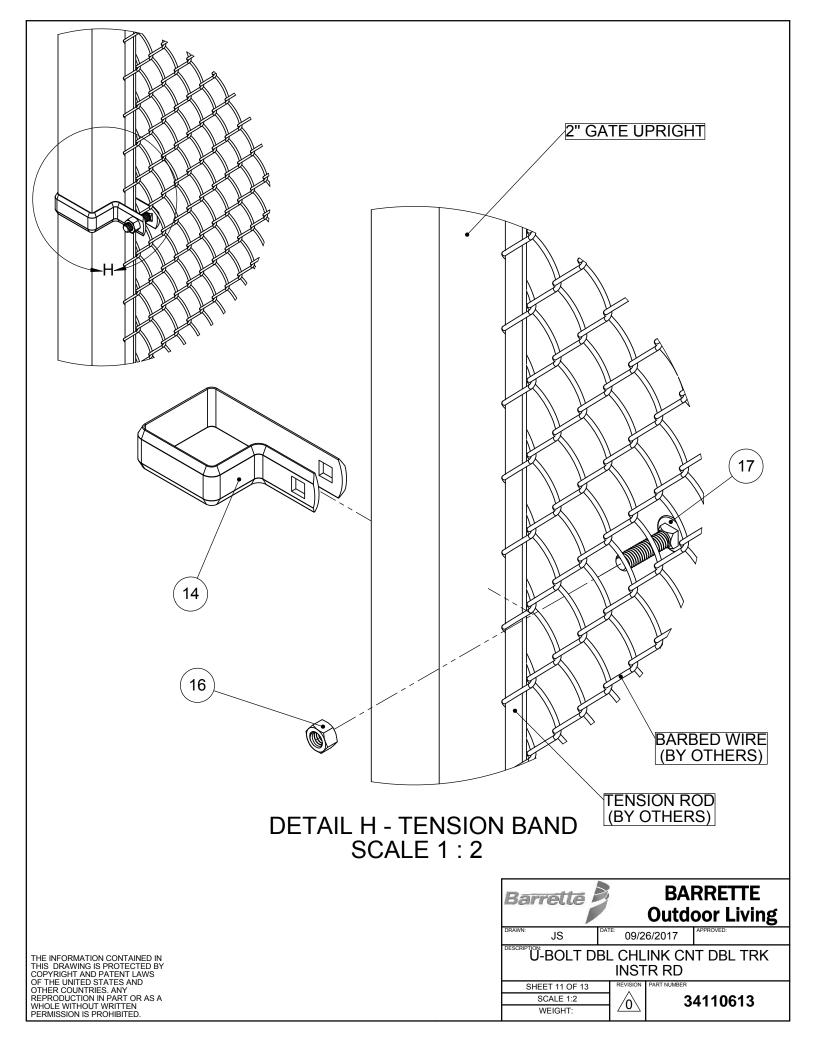


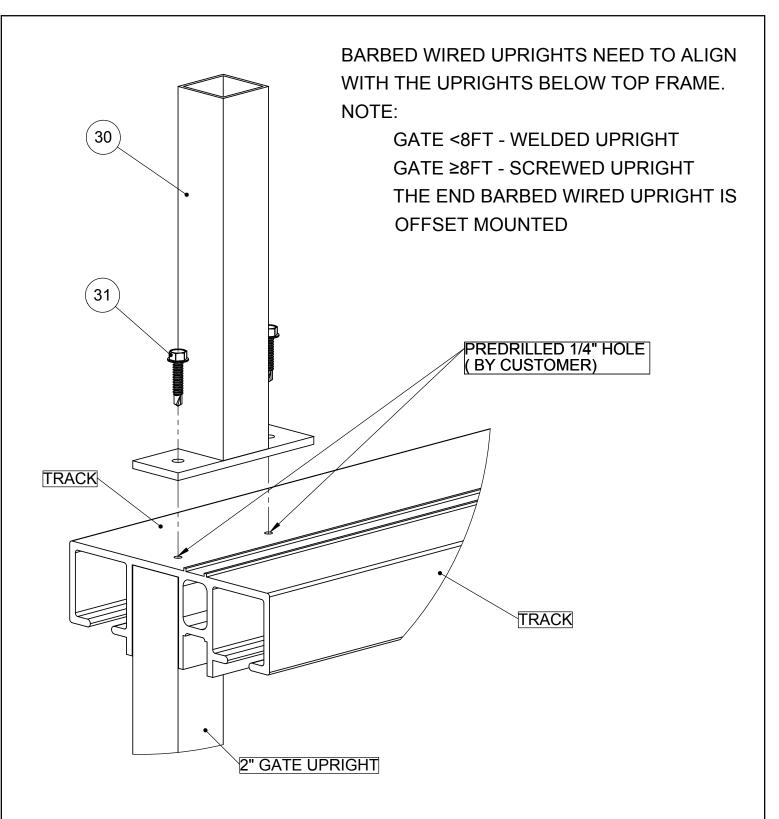




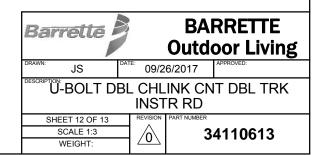
DETAIL G - END COVER-BTM GUIDE FRAME SCALE 1 : 2

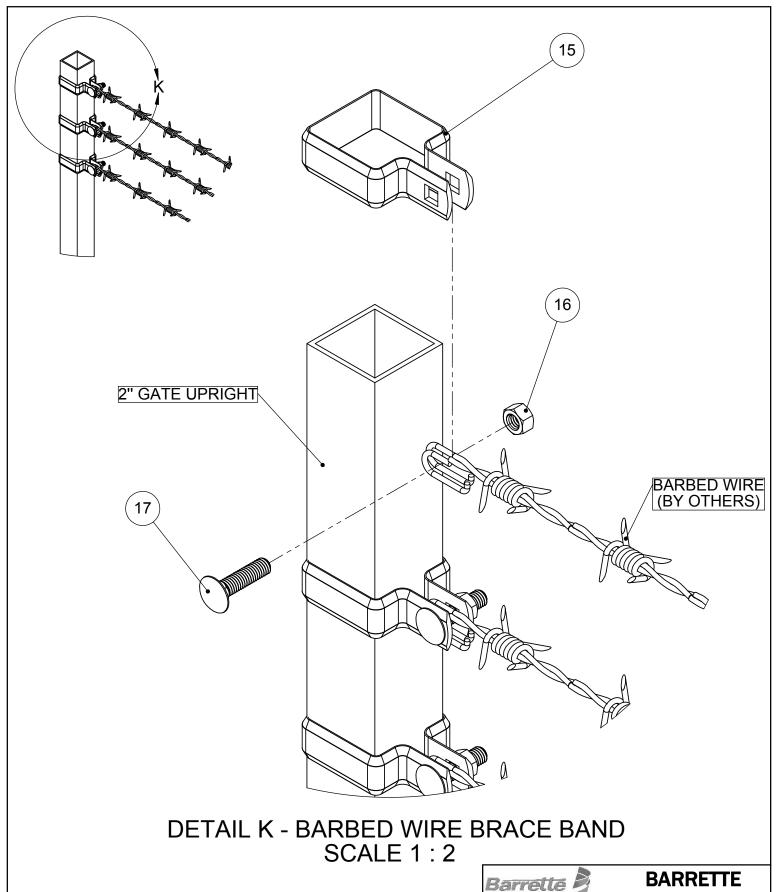






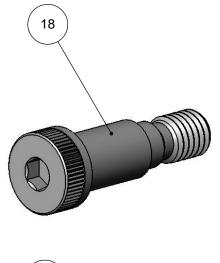
DETAIL J - BARBED WIRED UPRIGHT SCALE 1:3

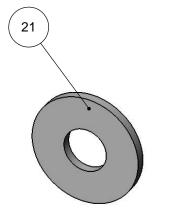




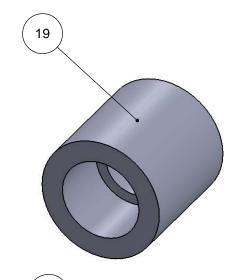


ITEM#	PART#	DESCRIPTION	QTY
18	34110589	5/8" SHOULDER BOLT 1.25" LONG STEEL	1
19	34110287	1.43" DIA. DERLIN GUIDE WHEEL	1
20	34110215	NYLON WASHER .08x1.25x.75 ID	1
21	34110590	7/16" FLAT WASHER ZINC	2
22	34110591	1/2"-13 FLANGE NUT ZINC	1

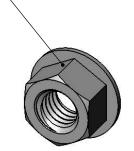


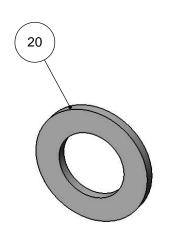






22

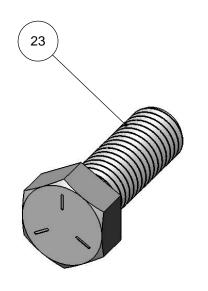


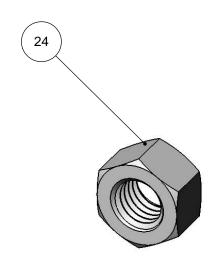


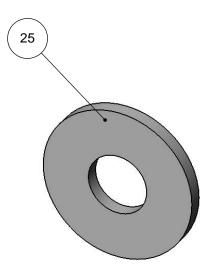
NOTE: KIT ASSEMBLED AT HARDWARE DEPARTMENT.



ITEM#	PART#	DESCRIPTION	QTY
23	34110578	5/8"-11X1-3/4 BOLT HEX HD ZINC GRADE 5	1
24	34110579	5/8"-11 HEX NUT ZINC	1
25	34110580	5/8" FLAT WASHER ZINC	2









ITEM#	PART#	DESCRIPTION	QTY
26	34110256	3/8"-16x3" CARRIAGE BOLT ZINC GRADE A307	2
27	34110107	3/8"-16 HEX NUT ZINC	2
28	34110281	3/8" WASHER ZINC	2
29	73022415	SCREW #14X1-1/2 HX HD SDS 410 SS	5

