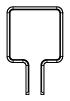


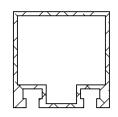
# T-SLOT SINGLE CHAINLINK CANTILEVER

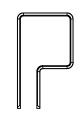
SINGLE TRACK BTM FRAME GUIDE

Installation Kit - Instructions

SKU	COLOR
61123231	BEIGE
61123232	BLACK
61123233	FLORIDA BRONZE
61123234	GREEN
61123235	GRAY
61123236	LIGHT BRONZE
61118968	MATTE BLACK
61123237	MILL
61118969	MATTE BRONZE
61123238	WHITE



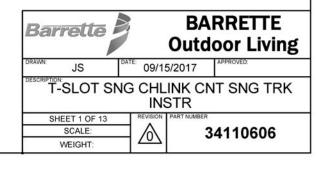






© 2018, Barrette Outdoor Living

ITEM#	PART #			DESCRIPTION	QTY	
1	34110606				T-SLOT SINGLE CHAINLINK CANTILEVER SINGLE TRACK BTM FRAME GUIDE -INSTRUCTIONS	1
2	61111228			T-SLOT SINGLE CANTILEVER SINGLE SIDE TRACK - HARDWARE KIT	1	
3	61123135			HARDWARE KIT CANTILEVER GATE STOP	1	
	61111213	BG	61111218	LB	T-SLOT SIDE TROLLEY BRACKET	
	61111214	BK	61118426	MB		
4	61111215	BZ	61111219	MF		
	61111216	GR	61118427	MZ	1	
	61111217	GY	61111220	WH	1	
5	61111189	BG	61111194	LB		
	61111190	BK	61119095	MB	1	
	61111191	BZ	61111195	MF	T-SLOT BTM GUIDE BRACKET	2
	61111192	GR	61119096	MZ	1	
	61111193	GY	61111196	WH	1	
6	73022674			8 WHEEL TROLLEY	2	
7	34110163			CHAINLINK RECEIVER SQUARE	1	
	61123143	BG	61123148	LB	CHAINLINK COVER - SINGLE TRACK	
	61123144	ВК	61119111	MB		
8	61123145	BZ	61123149	MF		
	61123146	GR	61119112	MZ		
	61123147	GY	61123150	WH	•	
	61123159	BG	61123164	LB	CHAINLINK COVER - BTM GUIDE FRAME	
	61123160	BK	61119052	MB		
9	61123161	BZ	61123165	MF		
	61123162	GR	61119053	MZ		
	61123163	GY	61123166	WH	1	
10	34110287			1.43" DIA. DERLIN GUIDE WHEEL	2	
	73022816	BG	73026018	GY	SCREW #14X1-1/2 HX HD SDS 410 SS	
44	73022817	BK	73022820	LB		
11	73022818	BZ	73022415	MF		
	73022819	GR	73022821	WH	]	
12		3411	10341		GREASE 3 OZ.	1



	01101150	DIC	=======================================		0	
13	61124153	BK	73022455	MF	CHAIN LINK TENSION BAND	TBD*
14	61124154	BK	73022456	MF	BARBED WIRE BRACE BAND	6**
15	34110107				3/8"-16 HEX NUT ZINC	TBD***
16		34110	0108		3/8"-16X1-1/2" CARRIAGE BOLT ZINC GRADE A307	TBD***
17		34110	0253		1/2"-13x1 1/2" SQ HD BOLT ZINC GRADE 5	12
18		34110	0254		1/2"-13x1 3/4" SQ HD BOLT ZINC GRADE 5	4
19		34110	0251		1/2" SPLIT LOCK WASHER ZINC	16
20	34110252				1/2"-13 HEX NUT ZINC	18
21	34110257				5/8" SHOULDER BOLT 1" LONG STEEL	2
22	34110215				NYLON WASHER .08x1.25x.75 ID	2
23	34110256				3/8"-16x3" CARRIAGE BOLT ZINC GRADE A307	2
24	34110107				3/8"-16 HEX NUT ZINC	2
25	34110281				3/8" WASHER ZINC	2
26					5/8"-11X1-3/4 BOLT HEX HD ZINC GRADE 5	1
27					5/8"-11 HEX NUT ZINC	1
28		34110580			5/8" FLAT WASHER ZINC	2
29		34110	0586		U-BOLT 1/2"-13x4" SQ GALVANIZED	1
30					1/2"-13 HEX NUT GALVANIZED	2
31					1/2" WASHER GALVANIZED	2
32	61124157	ВК	61124155	MF	BOLT-ON BARB WIRE UPRIGHT	TBD***
33	1	34110	0855		SCREW - 5/16-12 X 1-1/2 HWH SDS ZINC	TBD****

#### NOTE:

- 1.) ITEM #17 TO #25 IS PART OF 61111228 HARDWARE KIT ( SEE SHEET 1 ITEM 2)
- 2.) ITEM #26 TO #28 IS PART OF 61123135 HARDWARE KIT ( SEE SHEET 1 ITEM 3)
- 3.) FOR MATTE BLACK KITS USE BLACK SCREWS
- 4.) FOR MATTE BRONZE KITS USE LIGHT BRONZE SCREWS
- \* QUANTITY DETERMINED BY GATE HEIGHT SEE TABLE BELOW
- \*\* ONLY IF BARBED WIRE BRACE BAND REQUIRED
- \*\*\* SAME NUMBER AS CHAINK LINK TENSION BAND
  - + 6 (IF BARBED WIRE BRACE BAND REQUIRED)
- \*\*\*\* QUANTITY DETERMINED BY NUMBER OF UPRIGHTS IN THE GATE OPENING
- \*\*\*\*\* NUMBER OF ITEMS FROM ROW 32 MULTIPLIED BY 2

GATE HEIGHT (FT)	NUMBER OF TENSION BANDS
4	6
5	8
6	10
8	14

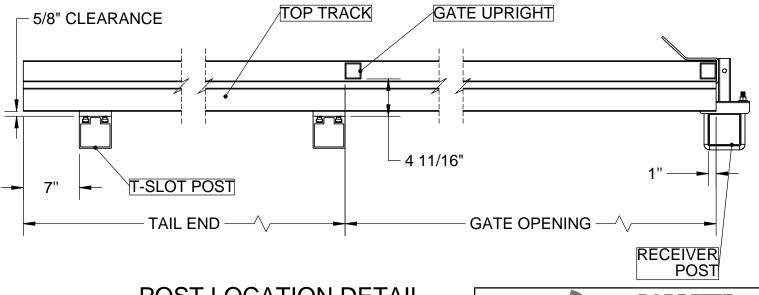
Barrette	3	558	ARRETTE door Living
JS	DATE: 09/1	5/2017	APPROVED:
T-SLOT S		INK C	NT SNG TRK
SHEET 2 OF 13	REVISION	PART NUMBE	R
SCALE:	$\square \wedge$		34110606
WEIGHT:	707		0111000

#### **INSTALLATION PROCEDURE:**

- 1.SET T-SLOT POSTS IN THE GROUND SEE POST LOCATION BELOW.
- 2.INSTALL BTM BRACKET (ITEM #5) AND GUIDE WHEEL (ITEM #10) SEE SHEET 4
- 3.INSTALL TOP BRACKET (ITEM #4) AND WHEEL TROLLEY (ITEM #6) SEE SHEET 5
- 4.PLACE GATE IN THE POSITION SLIDE GATE TOP TRACK INTO WHEEL TROLLEY (ITEM #6) AND BTM ROLLER GUIDE FRAME ON GUIDE WHEEL (ITEM #10) SEE SHEET 6
- 5.INSTALL CHAINLINK RECEIVER SQUARE (ITEM #7) SEE SHEET 7
- 6.INSTALL GATE STOP (BOLT-ITEM #26,NUT- ITEM #27,WASHERS-ITEM # 28) ON THE END OF THE TRACK SEE SHEET 8 ( ONE GATE STOP REQUIRED ONLY PER LEAF)
- 7.INSTALL COVER-TOP TRACK (ITEM #8) ON THE END OF THE TOP TRACK SEE SHEET 9
- 8.INSTALL COVER-BTM FRAME (ITEM #9) ON THE END OF THE BTM FRAME SEE SHEET 10
- 9.INSTALL TENSION BANDS (ITEM #13) ON THE UPRIGHT SEE SHEET 11 ( IF REQUIRED)
- 10.INSTALL BARBED WIRE TENSION UPRIGHTS (ITEM #32) ON TOP TRACK. UPRIGHTS NEEDS TO BE WELDED (BY MANUFACTURER) OR BOLTED (BY CUSTOMER) SEE SHEET 12 (IF REQUIRED)
- 11.INSTALL BARBED WIRE TENSION BANDS (ITEM #14) ON THE UPRIGHT SEE SHEET 13 (IF REQUIRED)

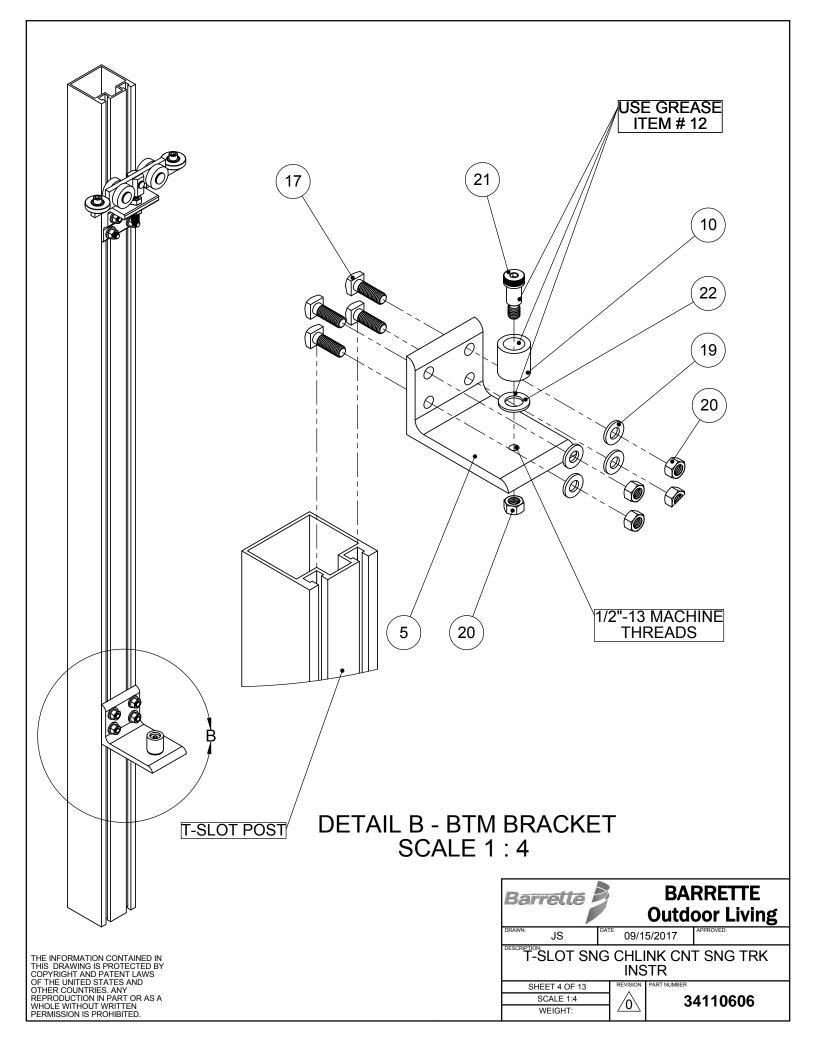
### NOTE:

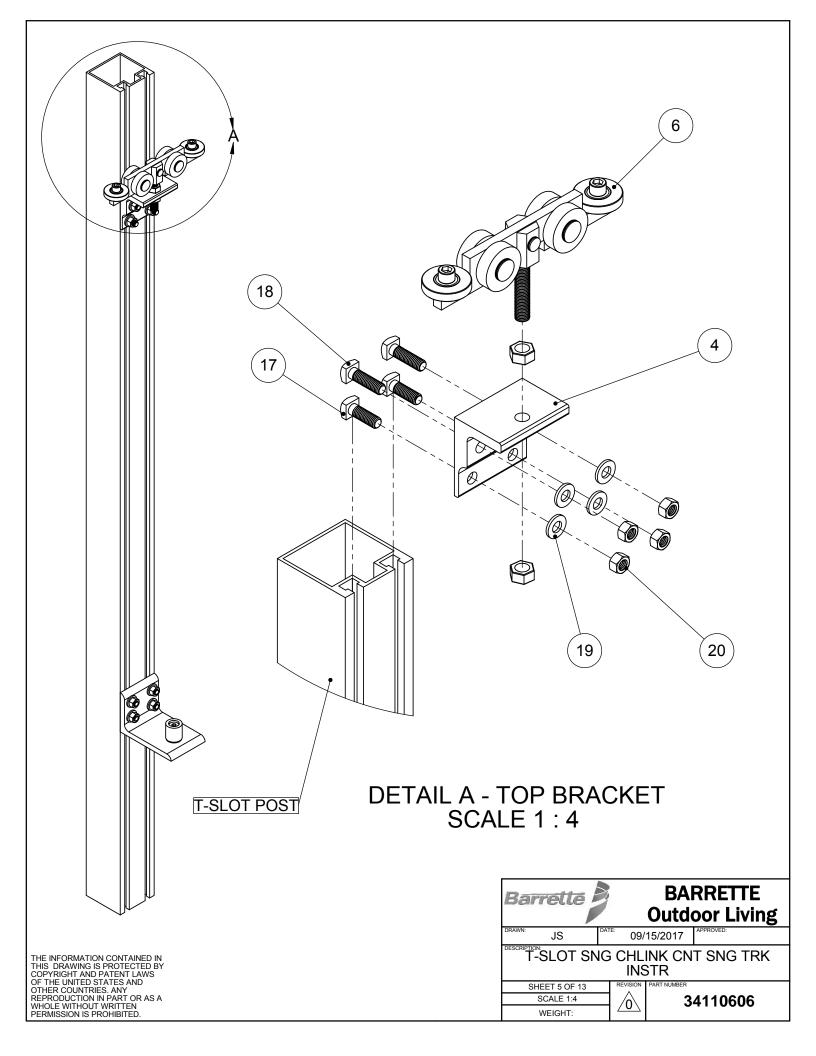
- APPLY GREASE (ITEM #12) ON THE SHOULDER BOLTS (ITEM #21), INSIDE GUIDE WHEELS (ITEM # 10) AND TOP OF NYLON WASHER (ITEM #22). MAINTAIN GREASE EVERY 4 TO 6 MONTHS.

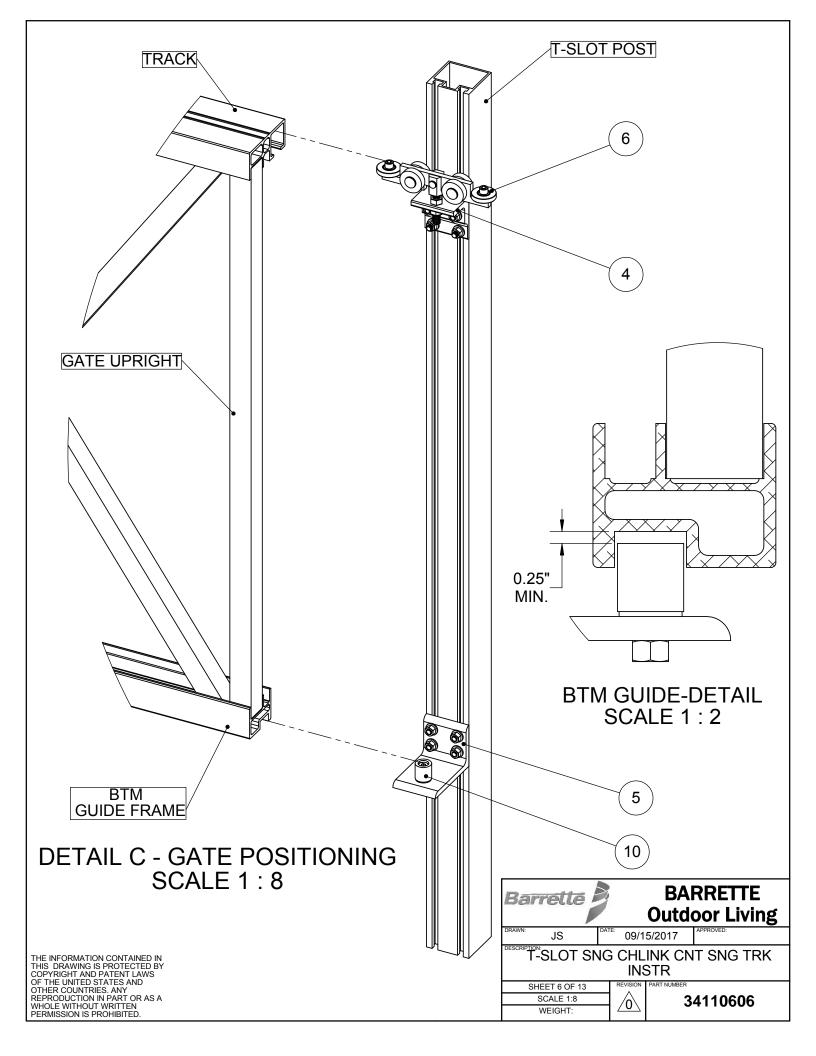


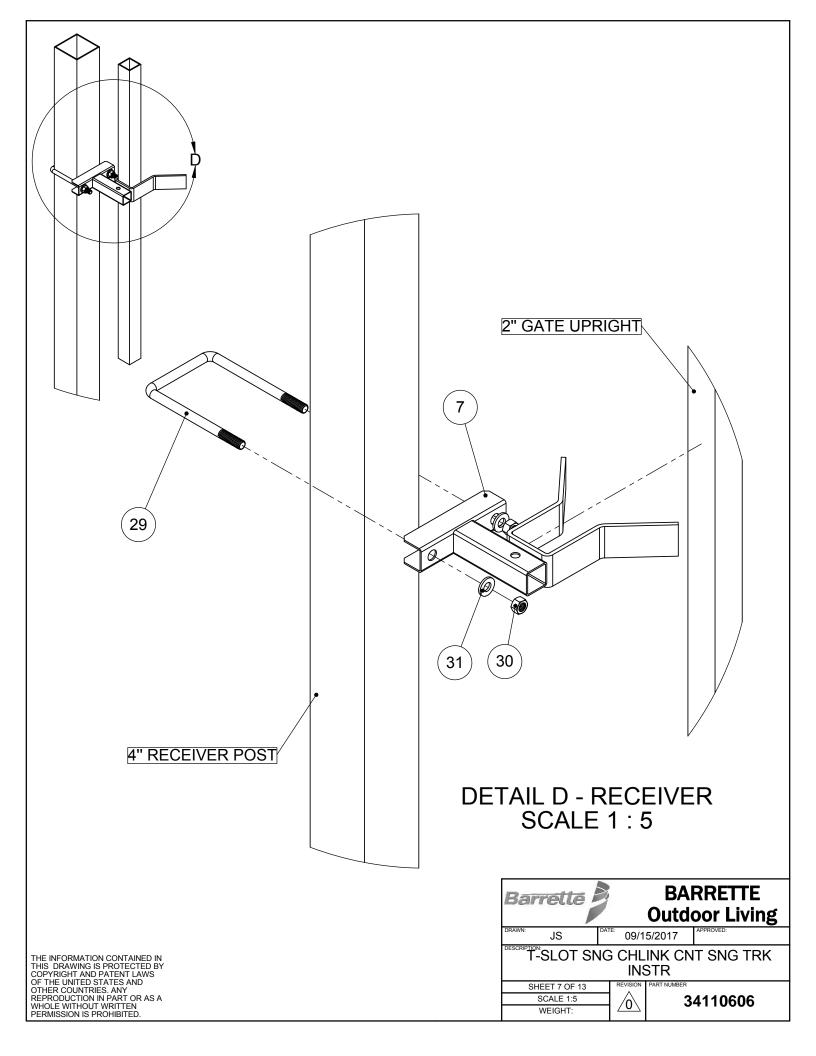
POST LOCATION DETAIL SCALE 1:12

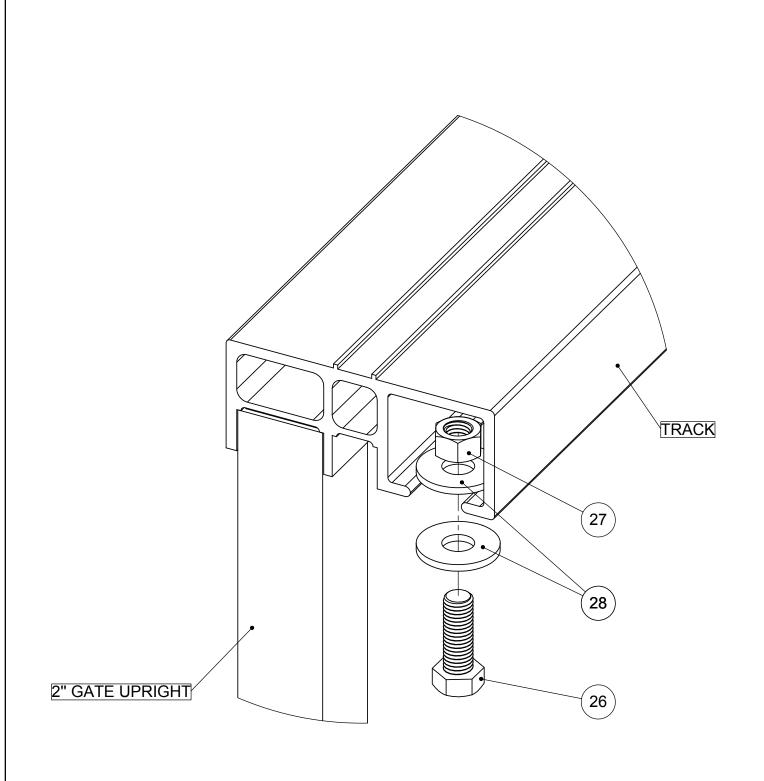




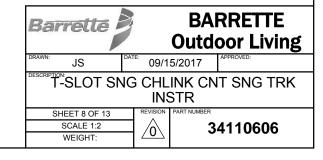


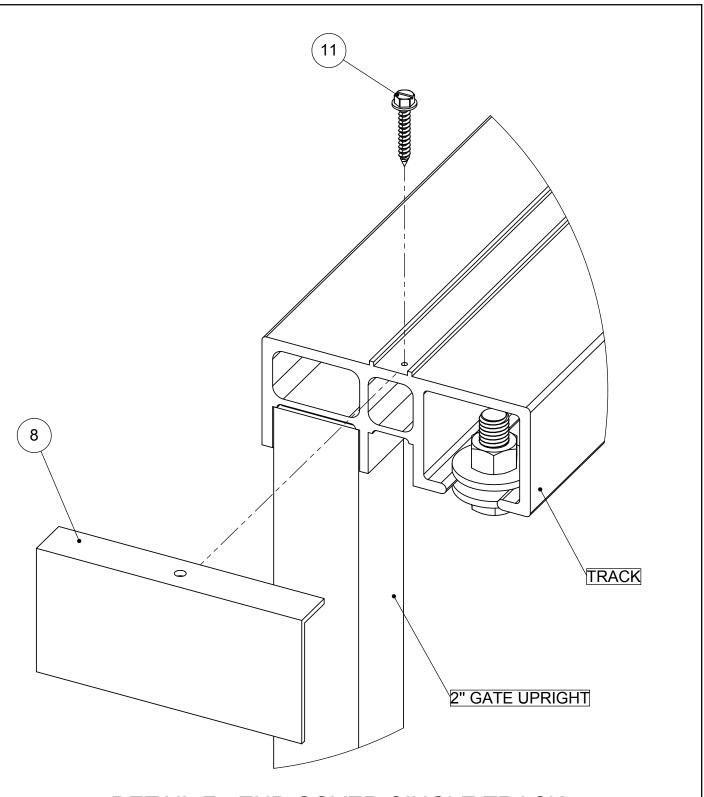






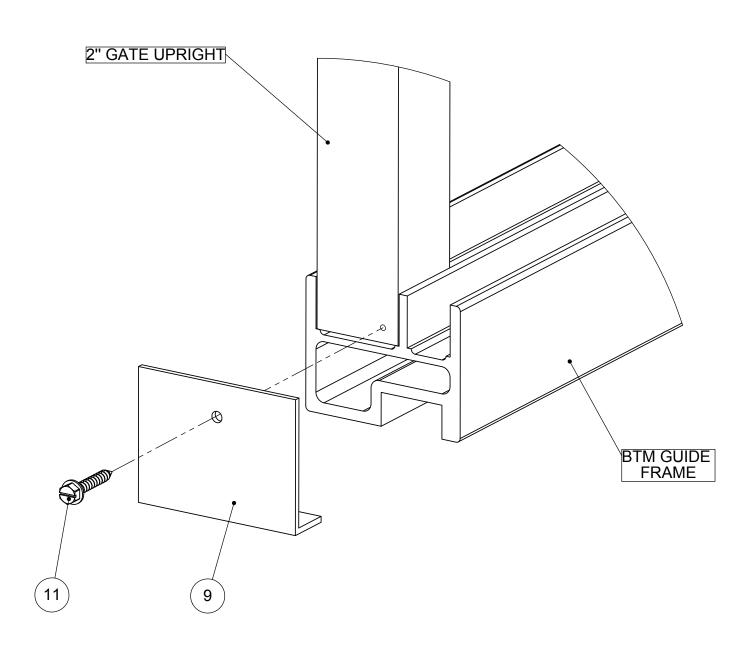
## DETAIL E - GATE STOP SCALE 1 : 2





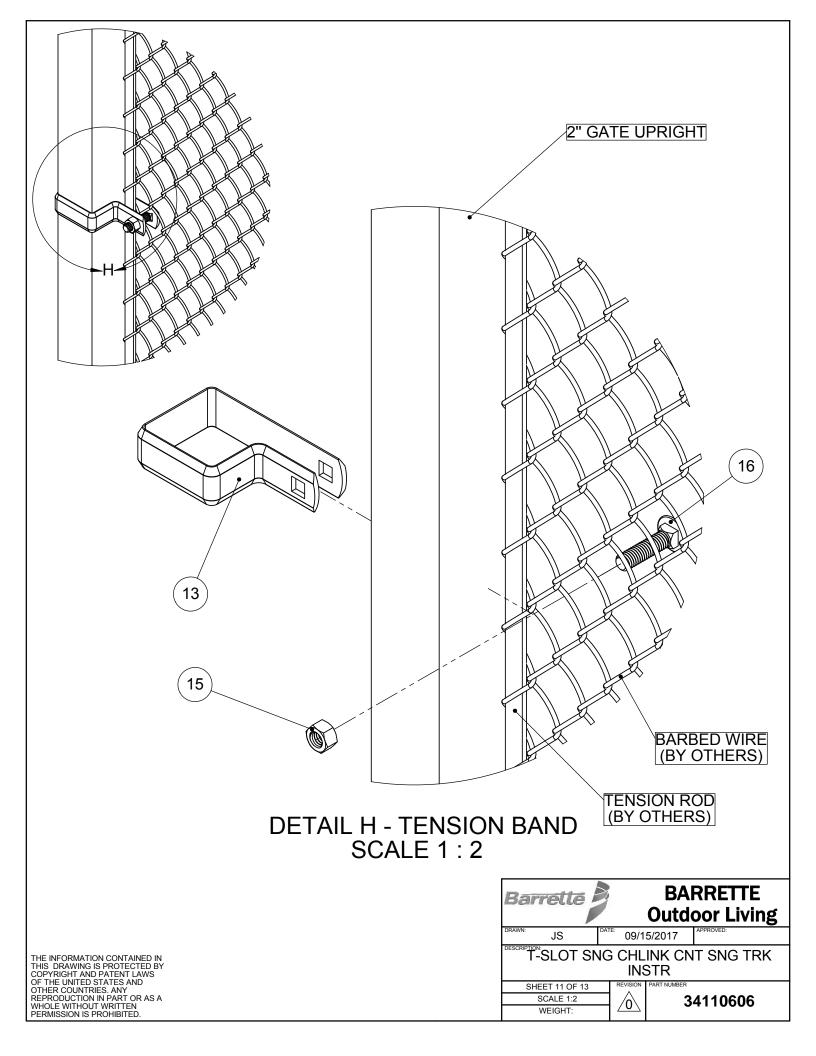
DETAIL F - END COVER-SINGLE TRACK SCALE 1:2

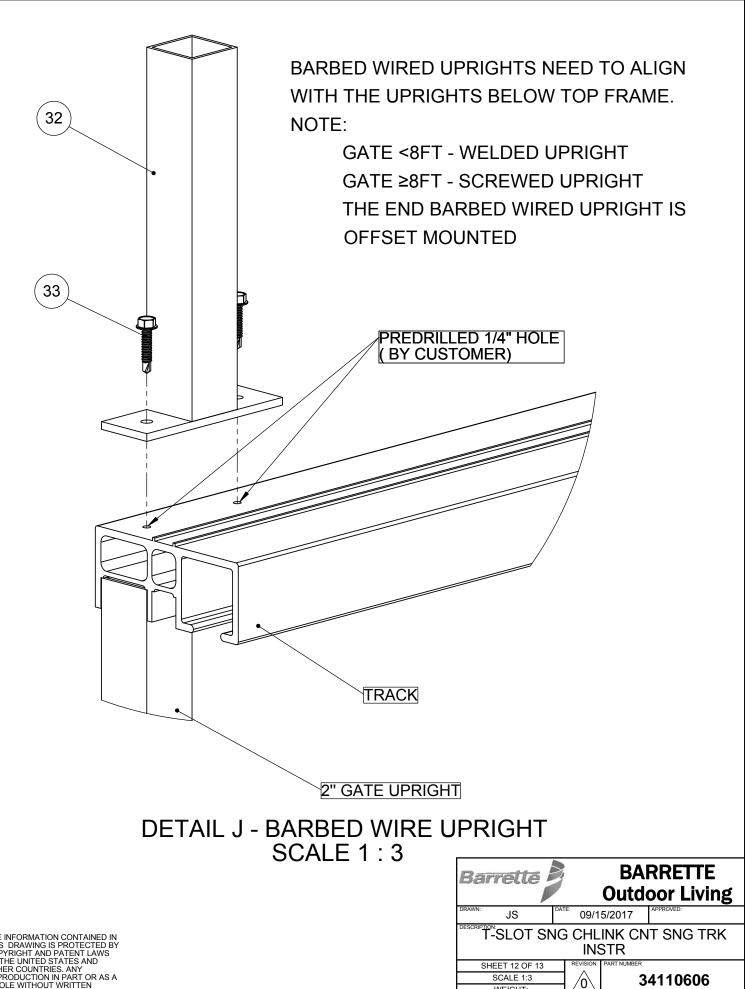




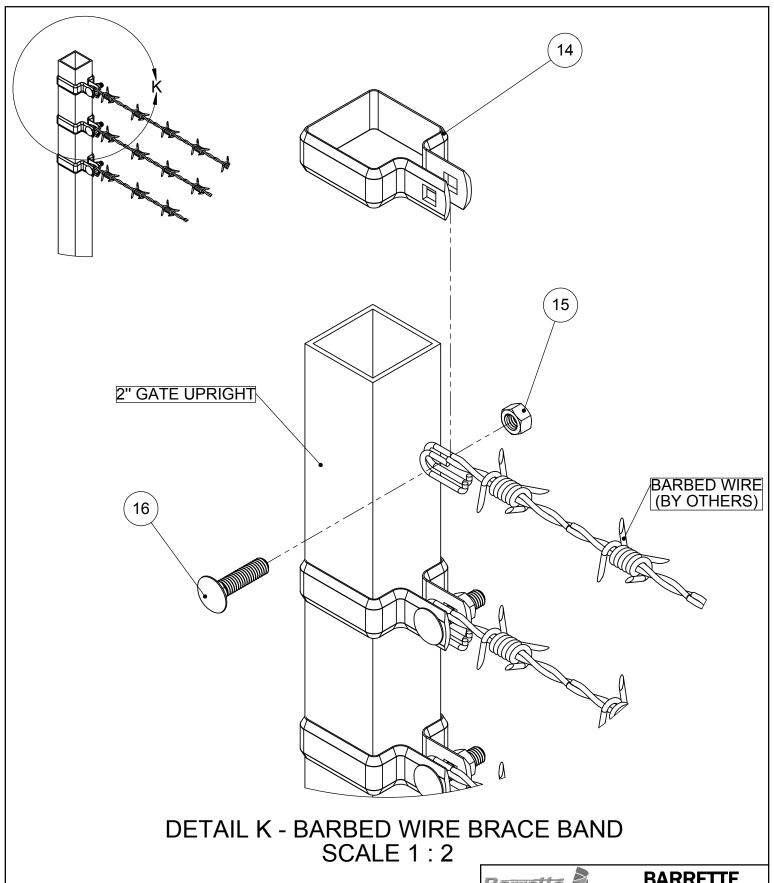
DETAIL G - END COVER-BTM GUIDE FRAME SCALE 1 : 2







WEIGHT:



THE INFORMATION CONTAINED IN
THIS DRAWING IS PROTECTED BY
COPYRIGHT AND PATENT LAWS
OF THE UNITED STATES AND
OTHER COUNTRIES. ANY
REPRODUCTION IN PART OR AS A
WHOLE WITHOUT WRITTEN
PERMISSION IS PROHIBITED.

BARRETTE Outdoor Living

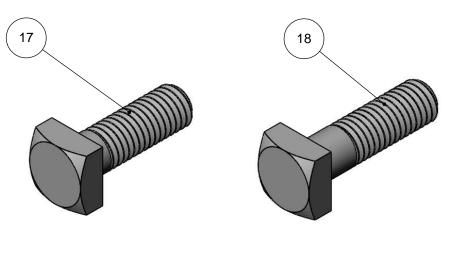
DRAWN: JS DATE: 09/15/2017 APPROVED:

JS | 09/15/2017 | APPROVED: T-SLOT SNG CHLINK CNT SNG TRK INSTR

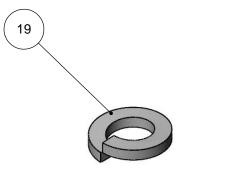
0

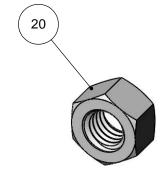
SHEET 13 OF 13 SCALE 1:2 WEIGHT:

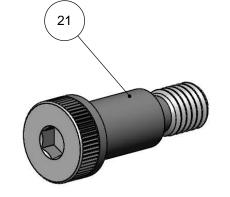
34110606

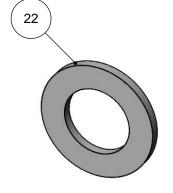


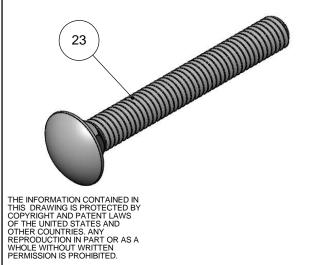
ITEM#	PART#	DESCRIPTION	QTY
17	34110253	1/2"-13x1 1/2" SQ HD BOLT ZINC GRADE 5	12
18	34110254	1/2"-13x1 3/4" SQ HD BOLT ZINC GRADE 5	4
19	34110251	1/2" SPLIT LOCK WASHER ZINC	16
20	34110252	1/2"-13 HEX NUT ZINC	18
21	34110257	5/8" SHOULDER BOLT 1" LONG STEEL	2
22	34110215	NYLON WASHER .08x1.25x.75 ID	2
23	34110256	3/8"-16x3" CARRIAGE BOLT ZINC GRADE A307	2
24	34110107	3/8"-16 HEX NUT ZINC	2
25	34110281	3/8" WASHER ZINC	2

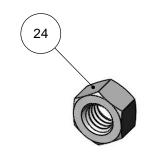


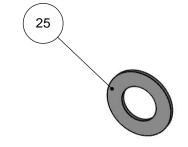














**BARRETTE Outdoor Living** 

08/25/2017

T-SLOT SNGL CANTILEVER SNGL SIDE TRACK HARDWARE KIT

SHEET 1 OF 1 SCALE 1:1 WEIGHT:

61111228

ITEM#	PART#	DESCRIPTION	QTY
26	34110578	5/8"-11X1-3/4 BOLT HEX HD ZINC GRADE 5	1
27	34110579	5/8"-11 HEX NUT ZINC	1
28	34110580	5/8" FLAT WASHER ZINC	2

